
Geometric Representations of Graphs

Tomáš Turek¹



November 27, 2024

¹Many parts of text are taken from the handouts made by Jan Kratochvíl. I also add some of my notes from the lectures and some pictures. Second part is made from my notes from the course lectured by Vít Jelínek. Keep in mind there may be some mistakes. You may visit GitHub.

Contents

I	Geometric Representations of Graphs I	2
1	Introducing 1.1 Intersection defined graph classes	3
2	Interval, permutation and function graphs 2.1 Interval graphs	6 6
3	Interval filament graphs	9
4	Cliques and independent sets 4.1 Interval graphs	13
5	Recognition of Chordal graphs	16
6	Recognition of Comparability graphs 6.1 Blocks	20
7		23
8	Schnyder woods 8.1 Canonical ordering 8.2 Schnyder woods 8.3 Triangle contact representations 8.4 Drawing planar graphs on small grids 8.5 Boxicity of graphs 8.6 Grid intersection graphs	28 29 30 31
9	String graphs	34
II	Geometric Representations of Graphs II	36
10	$ \begin{array}{l} \textbf{STRING} \in \textbf{NP} \\ 10.1 \text{ Weak AT-realization} & . & . & . \\ 10.2 \text{ Reduction of STRING-recognition to Weak AT-realization} & . & . \\ 10.2.1 \text{ Test Weak AT-realization in NP} & . & . \\ 10.2.2 \text{ Topological detour} & . & . \\ 10.2.3 \text{ Word equations} \\ \end{array} $	37 37 38 39 40

11	x-boundedness	43							
	11.1 χ -boundedness of CIRC graphs	43							
	11.2 χ -unboundedness of SEG graphs	44							
	11.3 Axis-parallel rectangles intersection graphs	47							
	11.4 1-String with big girth	48							
	11.5 Game of robber and cops	49							
12	PQ trees	52							
	12.1 Applications	53							
	12.1.1 Recognition of INT in linear time	53							
	12.1.2 Planarity testing with PQ trees								
13 SPQR trees									
	13.1 Create SPQR tree	57							
	13.2 SPQR-trees and planarity	58							
14	Contact graphs of discs	60							
15	15 Separators theorems								

Part I Geometric Representations of Graphs I

Introducing

Firstly we will start by the introduction to the main characters, which are firstly intersection defined graph classes and secondly characterization of chordal graphs.

1.1 Intersection defined graph classes

Definition 1. The intersection graph of a set family A is the graph

$$IG(\mathcal{A}) = (\mathcal{A}, \{ab : a \neq b, a \cap b \neq \emptyset, a, b \in \mathcal{A}\}).$$

Definition 2. Let \mathcal{M} be a family of sets. We say that a graph G is an intersection graph of (members of) \mathcal{M} if G is isomorphic to the graph $IG(\mathcal{A})$ for some family \mathcal{A} whose all elements belong to \mathcal{M} . We write

$$\mathcal{IG}(\mathcal{M}) = \{IG(\mathcal{A}) : \mathcal{A} \subseteq \mathcal{M}\}.$$

Observation. For every graph G and every set family $\mathcal{M}, G \in \mathcal{IG}(\mathcal{M})$ if and only if there is a mapping $f: V(G) \to \mathcal{M}$ such that $uv \in E(G)$ iff $f(u) \cap f(v) \neq \emptyset$ holds true for all pairs of distinct vertices u, v of G.

Observation. For every family \mathcal{M} (containing at least one nonempty set), it holds that $\mathcal{IG}(\mathcal{M})$ contains all complete graphs and is hereditary (i.e., every induced subgraph of every graph from $\mathcal{IG}(\mathcal{M})$ also belongs to $\mathcal{IG}(\mathcal{M})$).

1.1.1 Examples

In many cases, the members of \mathcal{M} are defined by their geometric shape. And in most of these cases, the members of \mathcal{M} are arc-connected sets in the plane.

- Interval graphs INT = $\mathcal{IG}(\{\text{intervals on a line}\})$
- Circle graphs $CIR = \mathcal{IG}(\{chords of a circle\})$
- Circular arc graphs $CA = \mathcal{IG}(\{arcs on a circle\})$
- **Permutation graphs** PER = $\mathcal{IG}(\{\text{segments connecting two parallel lines}\})$
- Function graphs $FUN = \mathcal{IG}(\{curves connecting two parallel lines\})$
- Polygon circle graphs $PC = \mathcal{IG}(\{\text{polygons inscribed in a circle}\})$
- Segment graphs $SEG = \mathcal{IG}(\{straight\text{-line segments in the plane}\})$
- Convex graphs $CONV = \mathcal{IG}(\{convex sets in the plane\})$
- String graphs $STRING = \mathcal{IG}(\{curves in the plane\})$



Figure 1.1: Example of a graph from INT class.

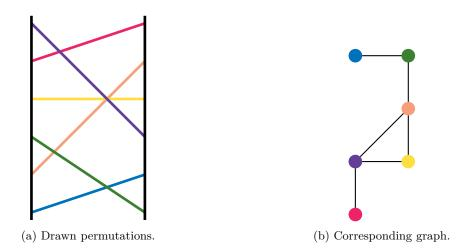


Figure 1.2: Example of a graph from PER class.

1.2 Chordal graphs

Definition 3. A graph is **chordal** if it does not contain any cycle of length greater than three as an induced subgraph.

Definition 4. A vertex u of a graph G is **simplicial** if $G[N_G(u)]$ is a clique.

Definition 5 (PES \ref{h}). A perfect elimination scheme for a graph G is a linear ordering u_1, u_2, \ldots, u_n of its vertices such that for every i, u_i is simplicial in the induced subgraph $G[\{u_1, u_2, \ldots, u_i\}]$.

Lemma 1. Every minimal vertex cut in a chordal graph induces a clique.

Proof. Let $A \subset V(G)$ be a minimal vertex cut, and suppose u, v be two vertices of A. These vertices are connected by a path in each component of $G \setminus A$. If u and v were not adjacent, a pair of shortest such paths would give rise to an induced cycle of length greater than 3 in G.

Lemma 2. Every chordal graph, which is not a complete graph, contains two nonadjacent simplicial vertices.

Proof. By induction. If G is a complete graph, the claim of the lemma is fulfilled. If G is not complete, it has a vertex cut, say A. Let B be a connected component of $G \setminus A$, and set $G_1 = G[B \cup A]$ and $G_2 = G \setminus B$. By induction hypothesis, each of G_1, G_2 is either complete or has two nonadjacent simplicial vertices. Thus each of them has a simplicial vertex which does not belong to A. Each of these is then also simplicial in entire G, and they are clearly nonadjacent.

Corollary. Every nonempty chordal graph contains a simplicial vertex.

Definition 6 (Clique-tree decomposition). A clique-tree decomposition of a graph G is a tree T = (Q, F), with Q being the set of all maximal cliques of G, such that for every vertex $u \in V(G)$, the subgraph $T[\{Q : u \in Q \in Q\}]$ is connected.

Warning!! The vertex set of a clique-tree decomposition of a graph G is uniquely defined, but not necessarily the edge set!!

Theorem 1. For any graph G, the following statements are equivalent:

- 1. G is chordal,
- 2. G allows a PES.
- 3. G has a clique-tree decomposition, and
- 4. G is an intersection graph of subtrees of a tree.

Proof. "1. \Rightarrow 2." By induction on the number of vertices, using Lemma 2.

"2. \Rightarrow 3." By induction on the number of vertices again. Suppose $G' = G \setminus v_n$ has a clique-tree $T = (\mathcal{Q}', F')$. If $Q' = N_G(v_n) \in \mathcal{Q}'$, then $Q = N_G[v_n]$ is a maximal clique in $G, \mathcal{Q} = (\mathcal{Q}' \setminus \{Q'\}) \cup \{Q\}$ and $T = (\mathcal{Q}, F)$ is a clique-tree for G, where $F = (F' \setminus \{Q'P : P \in \mathcal{Q}'\}) \cup \{QP : Q'P \in F'\}$. If, on the other hand, $Q' = N_G(v_n) \notin \mathcal{Q}'$, then $Q = \mathcal{Q}' \cup N_G[v_n]$ and $(\mathcal{Q}, F' \cup N_G[v_n]P)$ is a clique-tree for G for any $P \in \mathcal{Q}'$ such that $N_G(v_n) \subset P$.

"3. \Rightarrow 4." Given a clique-tree decomposition $T = (\mathcal{Q}, F)$, define $T_u = T[\{Q : u \in Q \in \mathcal{Q}\}]$ for $u \in V(G)$. Clearly $V(T_u) \cap V(T_v) \neq \emptyset$ iff u and v belong to the same maximal clique of G, which happens if and only if u and v are adjacent in G.

"4. \Rightarrow 1." Let G be the intersection graph of a collection $\{T_u\}_{u\in V(G)}$ of subtrees of a tree T. Suppose v_1,v_2,\ldots,v_k be an induced cycle in G, with k>3. Then the subtrees T_{v_1} and T_{v_3} are vertex disjoint, and hence there is an edge $e\in E(T)$ which lies on every path connecting T_{v_1} and T_{v_3} in T. This edge separates T into T_1 and T_2 such that T_{v_1} and T_{v_3} belong to different components of $T\setminus e$, say, $T_{v_1}\subseteq T_1$ and $T_{v_3}\subseteq T_2$. One can show by induction on i that for every $i\geq 3$, $T_{v_i}\subseteq T_2$. But then T_{v_k} and T_{v_1} must be disjoint, contradicting the assumption that $v_1v_k\in E(G)$.

Corollary. Chordal graphs are perfect (i.e., $\chi(H) = \omega(H)$ for every induced subgraph H of G).

Proof. Consider a PES u_1, u_2, \ldots, u_n for G and color the vertices from u_1 to u_n by the First Fit Method (we try to use minimal color if we cannot use any of them, create a new color).

Interval, permutation and function graphs

2.1 Interval graphs

Definition 7. A graph is an **interval graph** if it is isomorphic to the intersection graph of a collection of intervals on a line.

Observation. Every interval graph has an interval representation in which all of the intervals are closed.

Definition 8 (Clique-path decomposition). A clique-path decomposition of a graph is a clique-tree decomposition in which the underlying tree is a path.

Theorem 2. For any graph G, the following statements are equivalent:

- 1. G is an interval graph,
- 2. G has a clique-path decomposition, and
- 3. G is an intersection graph of subpaths of a path.

Proof. "1. \Leftrightarrow 3." is obvious.

"1. \Rightarrow 2." Assume $I_u, u \in V(G)$ is an interval representation of G. Use the fact that intervals on a line have the Helly property, i.e., if any two of a collection of intervals have a nonempty intersection, then all of them have a nonempty intersection. In other words, if $Q_i \in \mathcal{Q}$ is a maximal clique of G, then there exists a point P_i which belongs to $\bigcap_{u \in Q_i} I_u$. Moreover, for every $v \notin Q_i, P_i \notin I_v$, since Q_i is a maximal clique. (E.g., the rightmost of the left endpoints of the intervals $I_u, u \in Q_i$ is a good candidate for P_i .) Order the cliques of Q as Q_1, Q_2, \ldots, Q_k so that $P_1 < P_2 < \cdots < P_k$. Then the path $Q_1Q_2 \ldots Q_k$ is a clique-path decomposition of G.

"2. \Rightarrow 3." Given a clique-path decomposition $P = (\mathcal{Q}, F)$, define $P_u = P[\{Q : u \in Q \in \mathcal{Q}\}]$ for $u \in V(G)$. Clearly $V(P_u) \cap V(P_v) \neq \emptyset$ iff u and v belong to the same maximal clique of G, which happens if and only u and v are adjacent in G.

2.2 Comparability graphs

Definition 9. A graph G is a **comparability graph** if there exists a partial order $P = (V(G), \leq)$ on the vertex set of G (i.e., an **antireflexive**, **antisymmetric** and **transitive binary relation**) such that for any two vertices $u, v \in V(G)$, $uv \in E(G)$ if and only if $u \leq v$ or $v \leq u$ (i.e., if u and v are comparable in P). The class of comparability graphs will be denoted by CO.

Observation. A graph is a comparability graph if and only if its edges can be transitively oriented.

Theorem 3. Comparability graphs are perfect.

Proof. Because $G \in CO$ then $\exists P = (V, \leq)$. We create a Haase diagram. Then we may see that cliques are chains and also independent sets are the antichains. Therefore we color every layer with one color and it is the same as the size of the largest clique.

Notation. If A is a graph class, the symbol co - A is used to denote the class containing the complements of the graphs in A.

Observation. *If* $A \subseteq B$, *then* $co - A \subseteq co - B$.

Theorem 4. All equivalencies hold:

- 1. FUN = co CO
- 2. $PER = CO \cap co CO$
- 3. $INT = CHOR \cap co CO$
- Proof. 1. "FUN ⊆ co-CO": Given a collection of curves joining two vertical parallel lines (and lying in the stripe between them), for any two non-crossing curves, it is uniquely determined which one lies above the other one (this follows from the Jordan curve theorem), and this gives a transitive orientation of the complement of the intersection graph of this collection.
 - "co-CO \subseteq FUN": Let G = (V, E) be a graph and let $P = (V, \le)$ be a partial order which corresponds to a transitive orientation of the complement of G. If d is the dimension of P, P is the intersection of d linear orders L_1, L_2, \ldots, L_d of V. In the plane, draw d distinct parallel (vertical) lines l_1, l_2, \ldots, l_d , and on each l_i , mark distinct points $P_{iu}, u \in V$ bottom up in the order L_i . Consider piece-wise linear curves $c(u) = P_{1u}P_{2u} \ldots P_{du}$, for $u \in V$. If $uv \in E$, u and v are incomparable in P, and hence there are indices i and j such that $u <_{L_i} v$ and $v <_{L_j} u$, in other words P_{iu} is below P_{iv} , while P_{ju} is above P_{jv} . Hence the curves c(u) and c(v) cross somewhere between l_i and l_j . If, on the other hand, $uv \notin E$, uv is an edge of the complement of G and hence u and v are comparable in P, say, $u \le v$. But then $u <_{L_i} v$ for every $i = 1, 2, \ldots, d$, and for each $i = 1, 2, \ldots, d-1$, the curve c(u) lies below the curve c(v) in the stripe between l_i and l_{i+1} . Thus c(u) and c(v) are disjoint.
 - 2. Note first that co-PER \subseteq PER. Indeed, given a permutation representation of a graph, swap the order of the endpoints on one of the bounding lines to obtain a representation of the complement of the given graph. Then PER = co-(co-PER) \subseteq co-PER, and hence PER = co-PER.
 - "PER \subseteq CO \cap co-CO": Obviously PER \subseteq FUN = co-CO. Then the above small observation implies PER = co-PER \subseteq co-(co-CO) = CO as well.
 - "CO \cap co-CO \subseteq PER": Suppose both G and its complement can be transitively oriented, say $\overrightarrow{E_1}$ be a transitive orientation of G and $\overrightarrow{E_2}$ a transitive orientation of the complement -G of G. Then $\overrightarrow{E_1} \cup \overrightarrow{E_2}$ is a transitive orientation of the complete graph $K_{V(G)}$ on the vertex set of G, i.e., a linear ordering of the vertices of G. And so is $\overrightarrow{E_1}^{-1} \cup \overrightarrow{E_2}$. Place the vertices of G on two parallel lines, on one of them in the linear order given by $\overrightarrow{E_1} \cup \overrightarrow{E_2}$, and connect the two occurrences of a vertex u by a straight-line segment called s(u), for every vertex $u \in V(G)$. If $uv \in E(G)$, then the pair u, v is ordered differently on the two lines (by $\overrightarrow{E_1}$ on one of them and by $\overrightarrow{E_1}^{-1}$ on the other one) and the segments s(u), s(v) cross each other somewhere between the two lines. If $uv \notin E(G)$, the pair u, v is ordered the same way (by $\overrightarrow{E_2}$) on both of the lines, and thus the segments s(u) and s(v) are disjoint. So $\{s(u)\}_{u\in V(G)}$ is a permutation representation of G.
 - 3. "INT \subseteq CHOR \cap co-CO": Let $\{I(u)\}_{u\in V(G)}$ be an interval representation of a graph G. Define a transitive orientation $\overrightarrow{E_2}$ of the non-edges of G by setting $uv\in \overrightarrow{E_2}$ if $\max I(u)<\min I(v)$. Thus $G\in$ co-CO. The fact that $G\in$ CHOR follows from the fact that

$$INT = \mathcal{IG}(\{connected subgraphs of paths\}) \subseteq$$

$$\subset \mathcal{IG}(\{\text{connected subgraphs of trees}\}) = \text{CHOR}.$$

"CHOR \cap co-CO \subseteq INT": Let G be a chordal graph which allows a transitive orientation $\overrightarrow{E_2}$ of its non-edges. Define a binary relation < on the set \mathcal{Q} of maximal cliques of G by setting

$$Q < Q' \Leftrightarrow \exists u \in Q \exists v \in Q' : uv \in \overrightarrow{E_2}.$$

Claim 5. The relation < is a partial order on Q.

Proof of claim. We will show all properties of partial order.

• Antireflexivity: Each $Q \in \mathcal{Q}$ is a clique, so there are no two vertices $u, v \in Q$ that would form a non-edge of G. Hence $Q \not \subset Q$.

- Antisymmetry: Suppose for the contrary that there are $u \in Q, v \in Q'$ s.t. $uv \in \overrightarrow{E_2}$, and another pair $x \in Q, y \in Q'$ s.t. $yx \in \overrightarrow{E_2}$. First observe that $u \neq x$ and $v \neq y$ (if u = x, the transitivity of $\overrightarrow{E_2}$ would imply $yv \in \overrightarrow{E_2}$, which is impossible; if v = y, the transitivity of $\overrightarrow{E_2}$ would imply $ux \in \overrightarrow{E_2}$, which is again impossible). Next observe that both uy and xv must be edges of G (if $uy \notin E(G)$, then either $uy \in \overrightarrow{E_2}$, or $yu \in \overrightarrow{E_2}$, yielding $ux \in \overrightarrow{E_2}$ in the former case and $yv \in \overrightarrow{E_2}$ in the letter one, both contradicting the fact that Q and Q' are cliques of G; the case of $xv \notin E(G)$ is analogous). Lastly, we conclude that $G[\{u,v,x,y\}] \simeq C_4$, contradicting the assumption that G is chordal.
- Transitivity: Suppose Q < Q' < Q'' and let $u \in Q, v, x \in Q'$ and $y \in Q''$ be vertices such that $uv, xy \in \overrightarrow{E_2}$. If v = x, the transitivity of $\overrightarrow{E_2}$ implies $uy \in \overrightarrow{E_2}$, hence Q < Q''. If $v \neq x$, one of ux, vy must be a non-edge (otherwise $G[\{u, v, x, y\}]$ would be an induced cycle of length 4, contradicting the assumption that G is chordal). If $ux \notin E(G)$, $ux \in \overrightarrow{E_2}$ and the transitivity of $\overrightarrow{E_2}$ implies $uy \in \overrightarrow{E_2}$. If $vy \notin E(G)$, $vy \in \overrightarrow{E_2}$ and the transitivity of $\overrightarrow{E_2}$ implies $vy \in \overrightarrow{E_2}$. In either case, $vy \in C$.

Claim 6. The relation < is a linear ordering of Q.

Proof of claim. Let $Q \neq Q'$ be two different maximal cliques of G. Their maximality implies that none of them is a subset of the other one. Hence there is a vertex $u \in Q$ which does not belong to Q'. If u were adjacent to all vertices of Q', $Q' \cup \{u\}$ would be a clique of G, contradicting the maximality of Q'. Hence there is a $v \in Q'$ such that $uv \notin E(G)$. Then either $uv \in \overrightarrow{E_2}$ or $vu\overrightarrow{E_2}$, thus Q < Q' or Q' < Q. \square

Claim 7. Let $Q = \{Q_1 < Q_2 < \cdots < Q_k\}$ be the maximal cliques of G ordered by <. Then $P_G = (Q, \{Q_iQ_{i+1} : i = 1, 2, \dots, k-1\})$ is a clique-path decomposition of G, and hence $G \in INT$.

Proof of claim. Indeed P_G is a path whose nodes are the maximal cliques of G. It remains to show that vertices of G appear in these cliques consecutively. Suppose Q < Q' < Q'' and $u \in Q \cap Q''$. If there were a vertex $v \in Q'$ nonadjacent to u, we would have $uv \in \overrightarrow{E_2}$ because of Q < Q' and $vu \in \overrightarrow{E_2}$ because of Q' < Q'', contradicting the antisymmetry of $\overrightarrow{E_2}$. Hence u is adjacent to all vertices of Q', and thus $u \in Q'$ follows from the maximality of Q'.

The last claim proved the theorem as well.

Interval filament graphs

Definition 10. Given a half-plane π with a border-line l, an **interval filament** in π is a simple curve with endpoints on l, its interior lying in π and within the stripe determined by lines perpendicular to l and passing through the endpoints of the curve. The class of **interval filament graphs** is IFA = \mathcal{IG} {interval filaments in a half-plane}.




Figure 3.1: An illustration to the definition. The name "interval-filament" comes from the fact that the curve "lives above" the interval that is determined by the endpoints of the filament on the boundary line l.

Comment. If the base intervals of two interval-filaments overlap (i.e., they are not disjoint, but none of them is a subinterval of the other one), the filaments necessarily cross each other and the corresponding vertices in the intersection graph are adjacent (cf. the blue and red filaments in Fig. 3.2). On the other hand, if one of the base intervals is included in the other one, their filaments may or may not be disjoint (cf. the blue and yellow filaments for the disjoint case, and the red and green filaments for the non-disjoint one, both in Fig. 3.2).




Figure 3.2: An illustration to the possible relative positions of interval-filaments.

Observation. IFA contains INT, CHOR, FUN, CIR, CA, and PC.

Definition 11 (class \mathcal{A} -mixed). Let \mathcal{A} be a graph class. A graph G = (V, E) belongs to the class \mathcal{A} -mixed if its edge set allows a partition $E = E_1 \cup E_2$ and a transitive orientation $\overrightarrow{E_2}$ of E_2 such that for any three vertices $u, v, w \in V(G)$, $uv \in \overrightarrow{E_2}$ and $vw \in E_1$ imply $uw \in E_1$.

Theorem 8. co-IFA = (co-INT)-mixed.

Proof. " \subseteq ": Let $G = (V, E) \in IFA$ and let $\{f_u : u \in V\}$ be an interval-filament representation of G, with f_u being a filament with its base interval I_u lying on a common line l. Then its complement -G is in co-IFA, and our goal is to show that $-G \in (\text{co-INT})$ -mixed. Define

$$E_1 = \{uv : I_u \cap I_v = \emptyset\}$$

and

$$E_2 = \{uv : ((I_u \subseteq I_v) \lor (I_v \subseteq I_u)) \land (f_u \cap f_v = \emptyset)\}.$$

Then

$$\overrightarrow{E_2} = \{uv : (I_u \subseteq I_v) \land (f_u \cap f_v = \emptyset)\}\$$

is a transitive orientation of E_2 , $E_1 \cup E_2 = \binom{V}{2} \setminus E$, $(V, E_1) \in \text{co-INT}$ and E_1 and $\overrightarrow{E_2}$ satisfy the mixing property. Hence $-G \in (\text{co-INT})$ -mixed.

" \supseteq ": Consider a graph in (co-INT)-mixed and denote its complement by G = (V, E). Our goal is to show that $-G \in \text{co-IFA}$, or equivalently that $G \in \text{IFA}$. Since -G is (co-INT)-mixed, the non-edges of G can be partitioned into disjoint sets E_1 , E_2 so that $G_1 = (V, E_1) \in \text{co-INT}$, and E_2 allows a transitive orientation E_2 such that E_1 and E_2 satisfy the mixing property. Fix this partition E_1 , E_2 and the transitive orientation E_2 .

Consider an interval intersection representation $\mathcal{R} = \{I_u = [l_u, r_u] : u \in V\}$ of $-G_1$. We will only consider representations in which all end-points of the intervals are different points on the base line. For two vertices $u, v \in V$, there are three possibilities for the relative position of the intervals I_u , I_v – the intervals are disjoint (when $r_u < l_v$ or $r_v < l_u$), or in inclusion (when $l_u < l_v < r_v$ or $l_v < l_u < r_u < r_v$), or overlapping (when $l_u < l_v < r_u < r_v$) or $l_v < l_u < r_v < r_u$). Given a representation \mathcal{R} , we set $\mathcal{R}_{\text{disjoint}} = \{uv : I_u \text{ and } I_v \text{ are disjoint}\}$, $\mathcal{R}_{\text{inclusion}} = \{uv : I_u \text{ and } I_v \text{ are in inclusion}\}$ and $\mathcal{R}_{\text{overlap}} = \{uv : I_u \text{ and } I_v \text{ are overlapping}\}$. Observe that \mathcal{R} is an interval intersection representation of $-G_1$ if and only if $\mathcal{R}_{\text{disjoint}} = E_1$. In such a case, $\mathcal{R}_{\text{inclusion}} \cup \mathcal{R}_{\text{overlap}} = E \cup E_2$.



Figure 3.3: An illustration to the possible relative positions of pairs of intervals.

Claim 9. If E_1 and E_2 satisfy the mixing condition, $-G_1$ has an interval intersection representation such that for every two vertices $u, v \in V$, $uv \in \overrightarrow{E_2}$ implies $I_u \subseteq I_v$.

Proof of claim. Let us call a violation a pair of endpoints of intervals I_u , I_v with $uv \in \overrightarrow{E_2}$ such that $l_u < l_v$ or $r_v < r_u$. Observe that overlapping intervals provide one violation, while intervals in inclusion provide either 0 (when $I_u \subseteq I_v$) or 2 (when $I_v \subseteq I_u$) violations.

Consider a representation \mathcal{R} with the smallest possible number of violations. We will prove that this number is zero, i.e., that this \mathcal{R} satisfies the statement of the Claim.

Suppose, for the contrary, that \mathcal{R} has k > 0 violations. For every violation, count the number of endpoints of other intervals lying between the two endpoints forming this violation, and let m be the minimum of these counts over all violations. Assume that \mathcal{R} is chosen such that m is minimum possible among all representations with k violations. In the case analysis which follows, we assume that the violation achieving this minimum number of endpoints is formed by the right endpoints of I_u and I_v . If it is achieved by their left endpoints, the arguments are similar (and symmetric).

Case B1. m = 0 Let $r_v < r_u$, with $uv \in \overrightarrow{E_2}$, be a violation such that there are no other endpoints between r_v and r_u . Change the representation \mathcal{R} to \mathcal{R}' by changing the interval I_v to $I_v' = [l_v, r_u + \epsilon]$ for a positive ϵ small enough so that no endpoint of any interval is between r_u and $r_u + \epsilon$ (other intervals remain the same as in \mathcal{R}). Then \mathcal{R}' is still an interval intersection representation of $-G_1$, but it has k-1 < k violations, contradicting the assumption that k was the minimum possible number of violations in an interval representation of $-G_1$.

<u>Case B2.</u> m > 0 Let $r_v < r_u$, with $uv \in \overrightarrow{E_2}$, be a violation with m endpoints between r_v and r_u . Let P be the leftmost of these endpoints.

Subcase $B2\alpha$. P is the right endpoint of an interval. Let $w \in V$ be such that $P = r_w$. Change the representation \mathcal{R} to \mathcal{R}' by changing the interval I_v to $I_v' = [l_v, r_w + \epsilon]$ for a positive ϵ small enough so that no endpoint of any interval is between r_w and $r_w + \epsilon$. Then \mathcal{R}' is still an interval intersection representation of $-G_1$. The number of endpoints between r_v' and r_u is m-1 < m. If \mathcal{R}' had the same number of violations as \mathcal{R} , this would contradict the assumption of minimality of m. Thus \mathcal{R}' must have more than k violations. The only new violation can be formed by $r_w < r_v'$, which means that $vw \in \overrightarrow{E_2}$. Then the transitivity of $\overrightarrow{E_2}$ implies that $uw \in \overrightarrow{E_2}$ and $r_w < r_u$ is a violation in \mathcal{R} with m-1 < m endpoints between r_w and r_u , contradicting the assumption on minimality of m.

Subcase $B2\beta$. P is the left endpoint of an interval. Let $w \in V$ be such that $P = l_w$. Then $I_v \cap I_w = \emptyset$ and hence $vw \in E_1$. The mixing property applied to u, v, w then implies $uw \in E_1$, which is impossible since $P \in I_u \cap I_w \neq \emptyset$.

Thus both Cases B2 and B1 lead to contradictions, and hence k=0 and \mathcal{R} satisfies the property described in the Claim.

Assume we are having an interval intersection representation \mathcal{R} guaranteed by the Claim. It follows that $E_2 \subseteq \mathcal{R}_{\text{inclusion}}$, and hence $\mathcal{R}_{\text{overlap}} \subseteq E$. In the first step, define, for every vertex $u \in V$, the interval filament f_u as the half-circle with diameter I_u . At this point we observe the following

- 1. if I_u and I_v are disjoint, so are also f_u and f_v , which corresponds to the fact that $uv \in E_1$ and thus $uv \notin E$;
- 2. if I_u and I_v are overlapping, f_u and f_v cross each other, which corresponds to the fact that $uv \in E$ which is observed above; however
- 3. if I_u and I_v are in inclusion, say $I_u \subseteq I_v$, then either $uv \in E_2$ (and thus $uv \in \overrightarrow{E_2}$) or $uv \in E$, but $f_u \cap f_v = \emptyset$ in both cases.

We will now modify some of the filaments in order to make filaments of case 3 intersect if the corresponding vertices are adjacent in G. For every pair of vertices $u,v\in V$ such that $I_u\subseteq I_v$ and $uv\in E$, choose a line l_u perpendicular to the base line l and crossing it in an interior point of I_u . Then pull the filament f_u up along l_u to make it cross f_v (cf. an illustrative Fig. 3.4a). To avoid creating undesired intersections with other filaments, we must modify also those filaments which cross the line l_u between its crossings with f_u and f_v . Imagine this as a dynamic process, as if f_u would slowly grow a spike upward and this spike would be pushing every filament f_w in front of it, if w is such that $uw\notin E$. Moreover, if there were another filament f_z above f_w such that $wz\notin E$, f_z would be pushed by f_w etc. See Fig. 3.4b. We claim that in this way no undesired intersections arise. Such could be only between one of the pushed filaments, say f_y , and the filament f_v . If f_y is pushed, there is a sequence of vertices $u_0 = u, u_1, \ldots, u_t = y$ such that $f_{u_{i-1}}$ pushes f_{u_i} for $i = 1, 2, \ldots, t$, i.e., $u_{i-1}u_i\notin E$ and $I_{u_{i-1}}\subseteq I_{u_i}$, hence $u_{i-1}u_i\in \overrightarrow{E_2}$. Transitivity of $\overrightarrow{E_2}$ then implies $uy\in \overrightarrow{E_2}$. Similarly, if f_y should not cross f_v , i.e., $yv\notin E$, we would have $yv\in \overrightarrow{E_2}$. But that would imply $uv\in \overrightarrow{E_2}$ contradicting the assumption that $uv\in E$.

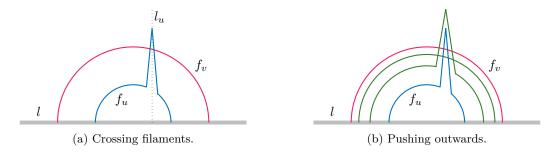


Figure 3.4: Final modification of interval-filaments in the representation.

Cliques and independent sets

We will show the computational complexity of the following optimization problems:

Clique

```
Input: A graph G.

Output: \omega(G).

and
```

Independent Set

```
Input: A graph G.

Output: \alpha(G).

and their weighted variants
```

Weighted Clique

```
Input: A graph G and a non-negative weight function w: V(G) \to \mathbb{R}_0^+.

Output: A clique C \subseteq V(G) which maximizes w(C) = \sum_{u \in C} w(u).
```

Weighted Independent Set

```
Input: A graph G and a non-negative weight function w:V(G)\to\mathbb{R}_0^+.

Output: An independent set A\subseteq V(G) which maximizes w(A)=\sum_{u\in A}w(u).
```

Our goal is to show that for many of the intersection-defined graph classes that we have seen so far, these problems can be solved in polynomial time. For the sake of brevity, we denote by $\omega_w(G)$ the maximum possible weight w(C) over all cliques C in G, and by $\alpha_w(G)$ the maximum possible weight w(A) over all independent sets A in G.

4.1 Interval graphs

Theorem 10. Weighted Clique can be solved in polynomial time for interval graphs.

Proof. Interval graphs have only linearly many maximal cliques. We look at all of them and compare their weights. \Box

Theorem 11. Weighted Independent Set can be solved in polynomial time for interval graphs.

Proof. Suppose we are given an interval intersection representation $\mathcal{R} = \{I_u = [l_u, r_u] : u \in V\}$ of a graph G = (V, E), equipped with a weight function w. We may assume that all endpoints of the intervals are different. Number the endpoints P_1, P_2, \ldots, P_{2n} so that $P_i < P_{i+1}$ for $i = 1, 2, \ldots, 2n - 1$. Use dynamic programming to compute w_i which is defined as the maximum possible weight of an independent set A in G such that $r_u < P_i$ for all $u \in A$. This can be computed as follows:

Corollary. Weighted Clique and Weighted Independent Set can both be solved in polynomial time on co-INT graphs.

```
1: w_i := 0
2: for i := 1 to 2n do
3: if P_i is the left endpoint of an interval then
4: w_{i+1} := w_i
5: else
6: let u \in V be such that r_u = P_i and let j be such that P_j = l_u;
7: set w_{i+1} = \max\{w_j + w(u), w_i\}
8: end if
9: end for
10: return w_{2n+1}
```

4.2 Comparability graphs

Theorem 12. Weighted Clique can be solved in polynomial time for comparability graphs.

Proof. Given a transitive orientation \overrightarrow{E} of G = (V, E), order the vertices linearly $V = \{v_1, v_2, \dots, v_n\}$ in a topological sorting according to \overrightarrow{E} (i.e., $v_i v_j \in \overrightarrow{E}$ implies i < j). For each i, set $W_i = \{j : v_j v_i \in E\}$ and let w_i be the maximum weight w(C) over all cliques $C \subseteq W_i \cup \{v_i\}$. Note that if $w(v_i) > 0$, each clique attaining the maximum weight contains v_i , and we may consider without loss of generality only the cliques that contain v_i even if $w(v_i) = 0$. The values $w_i, i = 1, 2, \dots, n$ can be computed recursively as follows

```
1: for i:=1 to n do

2: w_i:=\max_{j\in W_i}w_j+w(v_i)

3: end for

and clearly \omega_w(G)=max_{i=1}^nw_i.
```

Theorem 13. Weighted Independent Set can be solved in polynomial time for comparability graphs.

Proof. Given a transitive orientation \overrightarrow{E} of G = (V, E), consider the partial order $P = (V, \overrightarrow{E})$ determined by this orientation. The weighted version of Dilworth theorem yields that $\alpha_w(P)$ is equal to the minimum cost of a flow in the network $N = (V \cup \{s, t\}, E \cup \{su, ut : u \in V\})$ with vertex demands $f(u) \geq w(u)$, and this can be computed in polynomial time by network flow algorithms.

Corollary. Weighted Clique and Weighted Independent Set can both be solved in polynomial time on function (= co-comparability) graphs.

4.3 Interval-filament graphs

In this section we show the strongest results. Note, however, that we need the input graph to be given with an interval-filament representation (or, equivalently, with a partition of its edge set satisfying the mixing property).

Theorem 14. Weighted Clique can be solved in polynomial time for interval-filament graphs, if an interval-filament representation is provided on the input.

Proof. Suppose $\mathcal{R} = \{f_u : u \in V\}$ is an interval-filament representation of G, with I_u being the base interval of the filament f_u for each $u \in V$, and let w be the input weight function. We may suppose that the endpoints of the base intervals are mutually distinct, and we number them P_1, P_2, \ldots, P_{2n} from left to right. We further introduce points $Q_1, Q_2, \ldots, Q_{2n-1}$ so that Q_i lies between P_i and P_{i+1} for $i = 1, 2, \ldots, 2n-1$. Set $V_i = \{u : Q_i \in I_u\}$. If $C \subseteq V$ is a clique in G, the intervals I_u , $u \in C$ have a non-empty intersection, and hence $C \subseteq V_i$ for some i. Thus $\omega_w(G) = \max_{i=1}^{2n-1} \omega_w(G[V_i])$ and each $\omega_w(G[V_i])$ can be computed in polynomial time by Theorem 13 since $G[V_i]$ is a co-comparability graph.

Theorem 15. Suppose Weighted Clique can be solved in polynomial time for graphs from a hereditary graph class A. Then it can be solved in polynomial time for A-mixed graphs, provided a partition of the edges of the input graph that satisfies the mixing property is a part of the input.

Proof. Given a graph G=(V,E), a weight function $w\to\mathbb{R}^+_0$ and a partition $E=E_1\cup E_2$ such that $(V,E_1)\in\mathcal{A}$, together with a transitive orientation $\overrightarrow{E_2}$ of E_2 which satisfies the mixing property, order the vertices $V=\{v_1,v_2,\ldots,v_n\}$ in a topological sorting with respect to $\overrightarrow{E_2}$. For every vertex $v_i\in V$, set $W_i=\{v_j:v_jv_i\in \overrightarrow{E_2}\}$. Let $w_i=\omega_w(G[W_i\cup\{v_i\}])$ and let C_i be a clique in $G[W_i\cup\{v_i\}]$ of weight w_i .

Claim 16. Let $M \subseteq W_i$ be a maximum weighted clique in the graph $(W_i, E_1 \cap {W_i \choose 2})$ with respect to the weight function $\bar{w}(v_j) = w_j$ for $v_j \in W_i$. Then

$$C = \bigcup_{v_j \in M} C_j \cup \{v_i\}$$

is a maximum weighted clique in $G[W_i \cup \{v_i\}]$ with respect to w and its weight is $w_i = \sum_{j:v_i \in M} w_j + w(v_i)$.

Proof of claim. First we show that C is a clique. Due to transitivity of $\overrightarrow{E_2}$, for every $v_j \in M$ and every $x \in C_j$, $xv_i \in \overrightarrow{E_2}$, and hence $xv_i \in E_2 \subseteq E$. Hence C is a clique if |M| = 1. If |M| > 1, consider $v_j, v_h \in M$ and $x \in C_j$, $y \in C_h$. Suppose $x \neq v_j$. The mixing property, when applied to x, v_j, v_h , then implies $xv_h \in E_1$. If $y \neq v_h$, the mixing property, when applied to y, v_h, x , implies $yx \in E_1$. These situations cover all pairs of vertices in C.

Next we show that any two C_j , C_h are disjoint. If there were an $x \in C_j \cap C_h$, this x would be different from both v_j and v_h . But then $xv_j \in \overline{E_2}$ and $v_jv_h \in E_1$ imply (via the mixing property) $xv_h \in E_1$, contradicting the assumption $x \in C_h$. It further follows that $w(C) = \sum_{j:v_j \in M} \sum_{x \in C_j} w(x) + w(v_i) = \sum_{j:v_j \in M} w_j + w(v_i)$. Finally we show that the weight of C is maximum possible. Suppose $D \subseteq W_i \cup \{v_i\}$ is a clique in $G[W_i \cup \{v_i\}]$

Finally we show that the weight of C is maximum possible. Suppose $D \subseteq W_i \cup \{v_i\}$ is a clique in $G[W_i \cup \{v_i\}]$ of maximum weight with respect to w. Obviously $v_i \in D$. Denote $\bar{D} = D \setminus \{v_i\}$ and consider $\bar{G} = (\bar{D}, \vec{E_2} \cap \bar{D} \times \bar{D})$. This \bar{G} is an acyclic graph. Denote by \bar{M} the sinks of \bar{G} . Every other vertex of \bar{D} is connected to some vertex of \bar{M} by a directed path, and hence, due to transitivity of $\bar{E_2}$, by a directed edge from $\bar{E_2}$. Set $\bar{D_j} = \{u : uv_j \in \bar{E_2} \land u \in \bar{D}\}$ and $D_j = \bar{D_j} \cup \{v_j\}$, for $v_j \in \bar{M}$. The mixing property implies that for $j \neq h$, $D_j \cap D_h = \emptyset$. Since D_j is a clique in $G[W_j \cup \{v_j\}]$, it is $w(D_j) \leq w_j = \bar{w}(v_j)$. All vertices of \bar{M} are sinks of \bar{G} , and thus any two of them are connected by an edge of E_1 . Hence M is a clique in $(W_i, E_1 \cap {W_i \choose 2})$, and therefore $\bar{w}(\bar{M}) \leq \bar{w}(M)$. Thus

$$w(D) = w(v_i) + \sum_{j: v_j \in \bar{M}} \sum_{x \in D_j} w(x) = w(v_i) + \sum_{j: v_j \in \bar{M}} w(D_j) \le w(v_i) + \sum_{j: v_j \in \bar{M}} \bar{w}(v_j)$$

= $w(v_i) + \bar{w}(\bar{M}) \le w(v_i) + \bar{w}(M) = w(C)$

and C is indeed a maximum weighted clique with respect to the weight function w.

Having proved the observations above, we can now summarize the algorithm for finding a maximum weighted clique in an A-mixed graph. Note that the preprocessing trick with adding a dummy vertex v_{n+1} is introduced for the comfort of a more succinct write-up of the algorithm.

Algorithm 1 Weighted Clique in A-mixed graphs

Require: A graph G = (V, E), a partition $E = E_1 \cup E_2$ such that $(V, E_1) \in \mathcal{A}$, a transitive orientation $\overrightarrow{E_2}$ of E_2 such that $E_1, \overrightarrow{E_2}$ satisfy the mixing property, and a weight function $w : V \to \mathbb{R}_0^+$. **Ensure:** The weighted clique number $\omega_w(G)$ of G and a maximum weighted clique C.

1: Order the vertices of G linearly in a topological sorting with respect to $\overrightarrow{E_2}$ as $V = \{v_1, v_2, \ldots, v_n\}$ and add a dummy vertex v_{n+1} with weight $w(v_{n+1}) = 0$ and edges $v_i v_{n+1} \in E_2$, all of them being oriented from v_i to v_{n+1} , for $i = 1, 2, \ldots, n$.

```
2: for i = 1 ... n + 1 do

3: w_i := 0, C_i := \emptyset

4: end for

5: for i = 1 ... n + 1 do

6: W_i := \{v_j : v_j v_i \in \overrightarrow{E_2}\}

7: for v_j \in W_i do

8: \overline{w}(v_j) := w_j

9: end for

10: find maximum weighted clique M in (W_i, E_1 \cap W_i \times W_i) w.r.t. \overline{w}

11: C_i := \bigcup_{j:v_j \in M} C_j \cup \{v_i\}

12: w_i := \sum_{j:v_j \in M} w_j + w(v_i)

13: end for

14: return C = C_{n+1} \setminus \{v_{n+1}\}, \omega_w(G) = w_{n+1}
```

The correctness of the algorithm was proven in the Claim above, it may only be added here that the introduction of the dummy vertex v_{n+1} does not break the mixing property of E_1 and $\overrightarrow{E_2}$ and that v_{n+1} belongs to every maximal clique, and hence also to every maximum weighted one, but does not affect its weight. If F(n) is the worst-case running time of the algorithm for maximum weighted clique on \mathcal{A} graphs, the running time of our algorithm is majorized by nF(n).

Corollary.	Weighted Indep	pendent Set can	be solved in	polynomial	time for	interval-filamer	t graphs,	provided
a represent	tation is given as	part of the input						

Proof. We have seen that **Weighted Clique** is polynomial time solvable for co-INT graphs. Theorem 15 implies that it is polynomial-time solvable for (co-INT)-mixed graphs, also for co-IFA graphs. Thus **Weighted Independent Set** is polynomial-time solvable for IFA graphs. \Box

Recognition of Chordal graphs

It is not surprising that chordal graphs can be recognized in polynomial time. Just search for a simplicial vertex, delete it if you find one and proceed recursively, or quit and say that the input graph is not chordal if it has no simplicial vertex. Checking a vertex for being simplicial requires checking at most n^2 pairs of vertices if they are adjacent, hence a simplicial vertex can be found in $O(n^3)$ steps. Thus chordality can be checked in time $O(n^4)$. However, even if the graph is dense, i.e., if it has $m = \Omega(n^2)$, this naive algorithm still takes $\Omega(m^2)$ time. With more care, one can test chordality in time linear in the number of edges by the following algorithm.

Algorithm 2 LexBFS

```
Require: A graph G = (V, E) with n vertices.
 1: T := \emptyset, w(x) := \emptyset \ \forall x \in V
 2: for i := n \dots 1 do
        let u \in V \setminus T be a vertex with lexicographicly maximum w(u)
 3:
        set \sigma(i) := u
 4:
        T := T \cup \{u\}
 5:
        for x \in N_G(u) \cap (V \setminus T) do
 6:
 7:
             w(x) := w(x) \cup \{i\}
         end for
 8:
 9: end for
```

Theorem 17. If G = (V, E) is chordal, then $\sigma(n), \sigma(n-1), ..., \sigma(1)$ is a PES $\stackrel{\bullet}{\blacksquare}$.

Proof. Suppose G is chordal but there exist indices i < j < h such that $\sigma(i)\sigma(j) \in E, \sigma(i)\sigma(h) \in E$ while $\sigma(j)\sigma(h) \notin E$. Let $i_0 < i_1 < i_2$ be such a triple and such that i_2 is largest possible.

Let $u_i = \sigma(i), i = 1, 2, \ldots, n$ be the ordering output by the Algorithm. Consider the step of the LexBFS algorithm when i_1 was processed. At this moment, $i_2 \in w(u_{i_0})$ while $i_2 \notin w(u_{i_1})$. Thus u_{i_0} and u_{i_1} do not have the same weights, and since u_{i_1} was chosen for $\sigma(i_1)$, we must have $w(u_{i_0}) <_{lex} w(u_{i_1})$. Hence there must be $i_3 > i_2$ such that $u_{i_1}u_{i_3} \in E$ and $u_{i_0}u_{i_3} \notin E$. Let us choose i_3 as the largest index with these properties. An edge between u_{i_2} and u_{i_3} would imply that $G[\{u_0, u_1, u_2, u_3\}]$ would be isomorphic to C_4 , which would contradict the assumption that G is chordal, and thus we conclude that $u_{i_2}u_{i_3} \notin E$.

The same argument can now be used for i_2 and i_3 and further on:

Claim 18. For every k > 3, there exists a sequence $i_0 < i_1 < \cdots < i_k$ such that $\{u_{i_0}u_{u_1}\} \cup \{u_{i_j}u_{i_{j+2}} : j = 0, 1, 2, \ldots, k-2\}$ are the only edges of G among these vertices.

Proof of claim. We proceed by induction on k. We have just seen that such a sequence exists for k = 4. Since the sequence is constructed recursively, we will further assume that in each step we have chosen i_k largest possible.

For the induction step $k \to k+1$, we observe that at the moment when i_{k-1} was processed, i_k was in $w(u_{k-2})$ but not in $w(u_{k-1})$. Since $u_{i_{k-1}}$ was chosen for $\sigma(i_{k-1})$, it must have been $w(u_{i_{k-1}}) >_{lex} w(u_{i_{k-2}})$, and so there must be an $i_{k+1} > i_k$ such that $u_{i_{k-1}}u_{i_{k+1}} \in E$ while $u_{i_{k-2}}u_{i_{k+1}} \notin E$ (recall that we choose i_{k+1} maximum possible with this property). Suppose there is a $j, 0 \le j \le k-3$ such that $u_{i_j}u_{i_{k+1}} \in E$, and consider the largest possible such j. If j = k-3, then both $u_{i_{k+1}}$ and $u_{i_{k-1}}$ are adjacent to $u_{i_{k-3}}$ and non-adjacent to $u_{i_{k-2}}$ and this contradicts the presumed choice of $i_{k-1} < i_{k+1}$ as the largest possible index of this property. If j < k-3, then $i_j < i_{j+2} < i_{k+1}$ would be a triple violating the PES condition (since $u_{i_j}u_{i_{j+2}}, u_{i_j}u_{i_{k+1}} \in E$ and $u_{i_{j+2}}u_{i_{k+1}} \notin E$) with $i_{k+1} > i_2$ contradicting the choice of $i_0 < i_1 < i_2$. Thus $u_{i_j}u_{i_{k+1}} \notin E$ for $j = 0, 1, \ldots, k-2$. If $u_{i_k}u_{i_{k+1}}$ were an edge, $G[\{u_{i_k}: h = 0, 1, \ldots, k+1\}]$ would be isomorphic to C_{k+2} , which is impossible as G is assumed to be chordal. This concludes the proof of the Claim.

Since G is finite, the sequence of the properties guaranteed by the Claim cannot exist, e.g., for k > n. So no triple of indices i < j < h violating the PES condition may exist.

With a suitable data structure, the LexBFS algorithm can be implemented to run in time linear in the number m of edges of the input graph (the point is that this algorithm processes every edge of the graph only once).

However, this is only one half of testing for chordality. The algorithm LexBFS outputs a linear ordering of the vertices of G, but we need to test this ordering if it is a PES or not. This can, fortunately, also be achieved in linear time.

Algorithm 3 TestPES

```
Require: A graph G = (V, E) with n vertices, a linear ordering \sigma(i) \in V, i = 1, 2, \dots, n of its vertices.
Ensure: YES or NO if \sigma(n), \sigma(n-1), \ldots, \sigma(1) is a PES.
 1: A(x) := \emptyset for all x \in V
 2: for i := 1 \dots n - 1 do
         v := \sigma(i)
 3:
         X := \{x : x \in N_G(v) \land \sigma^{-1}(v) < \sigma^{-1}(x)\}\
 4:
         if X \neq \emptyset then
             u := \min \sigma^{-1}(X)
 6:
             A(u) := A(u) \cup (X \setminus \{u\})
 7:
 8:
         end if
 9:
         if A(v) \setminus N_G(v) \neq \emptyset then
10:
             return NO
         end if
11:
12: end for
13: return YES
```

Theorem 19. Algorithm TestPES correctly answers if a linear ordering $\sigma(n), \sigma(n-1), \ldots, \sigma(1)$ is a PES for G or not and it can be implemented in time linear in m.

Proof. For each vertex $u \in V$, the set A(u) contains vertices that should be neighbors of u if the ordering is a PES. The point is that it is not necessary to put in A(u) all neighbors, and thus the running time can be significantly reduced.

Claim 20. If $\sigma(n), \sigma(n-1), \ldots, \sigma(1)$ is not a PES, then at least one violation gets detected.

Proof of claim. Let i < j < h be a violation (i.e., $\sigma(i)\sigma(j), \sigma(i)\sigma(h) \in E, \sigma(j)\sigma(h) \notin E$) such that the difference j-i is minimum possible. Let $v=\sigma(i)$. Then $\sigma(j), \sigma(h) \in X$ when v is processed by the algorithm. Suppose there is a j', i < j' < j such that $\sigma(j') \in X$. If $\sigma(j')\sigma(j) \notin E, i < j' < j$ is a violation with smaller difference j'-i < j-i. If both $\sigma(j')\sigma(j)$ and $\sigma(j')\sigma(h)$ are edges, j' < j < h is a violation with smaller difference j'-j' < j-i. Since all possibilities lead to contradictions, we conclude that $j=\min\{l:\sigma(l)\in X\}$ and $\sigma(h)$ is put into $\sigma(j')$ when $\sigma(j')$ when $\sigma(j')$ is processed. Thus the non-edge $\sigma(j)$ is processed (unless the algorithm quits even sooner).

Remark. Note that the correctness of Algorithm LexBFS implies that not only one can leave any simplicial vertex as the last one in a PES, but it is also true that any vertex of a chordal graph can be used as the first vertex in a PES.

Recognition of Comparability graphs

Recall that comparability graphs are exactly the transitively orientable graphs. And that a transitive orientation is a binary relation on the vertex set of the graph which is transitive and orients every edge of the graph in exactly one direction. In order to eventually construct such a relation, if it exists, we will examine partial orientations and relations with further useful properties. Throughout this chapter we assume that we are processing a given simple undirected graph G = (V, E).

Definition 12. A relation $M \subseteq V \times V$ is called

- sensitive if for every three vertices $x, y, z \in V$, it holds true that $(x, y) \in M$, $xz \in E$, $yz \notin E$ imply $(x, z) \in M$, and $(x, y) \in M$, $zy \in E$, $xz \notin E$ imply $(z, y) \in M$,
- complete if it is sensitive and transitive,
- faithful if for every two vertices $x, y \in V$, it holds true that $(x, y) \in M$ implies $xy \in E$, and
- whole if for every edge $xy \in E$, at least one of (x, y), (y, x) is in M.

Observation. Every faithful, transitive and whole relation is necessarily sensitive.

Proof. Suppose x,y,z are such that $(x,y) \in M$, $xz \in E$ and $yz \notin E$. Since M is whole, we have either $(x,z) \in M$ or $(z,x) \in M$. In the case of $(z,x) \in M$, transitivity of M would imply $(z,y) \in M$, what would be in contradiction with the assumed faithfulness of M. Hence it must be $(x,z) \in M$. The symmetric rule is proven analogously.

Observation. Every transitive and faithful relation is necessarily antisymmetric (because we only consider simple - and henceforth loopless - graphs). Therefore transitive orientations of G are exactly those relations that are transitive, whole and faithful, and these are exactly those relations that are complete, whole and faithful.

Observation. The intersection of sensitive (transitive, complete) relations is a sensitive (transitive, complete, respectively) relation.

The last observation implies that closures are defined uniquely:

Definition 13. Let $M \subseteq V \times V$ be a binary relation. The smallest relation which contains M and which is sensitive (transitive, complete) is called the sensitive- (transitive-, complete-, respectively) closure of M and is denoted by $\langle M \rangle_S$ ($\langle M \rangle_T$, $\langle M \rangle$, respectively).

Lemma 3. For any binary relation $M \subseteq V \times V$, it is $\langle M \rangle = \langle \langle M \rangle_S \rangle_T$.

Proof. It suffices to show that $\langle \langle M \rangle_S \rangle_T$ is sensitive. Suppose $x, y, z \in V$ are such that $(x, y) \in \langle \langle M \rangle_S \rangle_T, xz \in E, yz \notin E$. Then there is a sequence $x = x_1, x_2, \ldots, x_k = y$ such that $x_i x_{i+1} \in \langle M \rangle_S$ for every $i = 1, 2, \ldots, k-1$. Since $x_1 z \in E$ and $x_k z \notin E$, there is an index $i, 1 \leq i < k$ such that $x_i z \in E$ and $x_{i+1} z \notin E$. Then $(x_i, z) \in \langle M \rangle_S$ (this follows from its sensitivity), and hence $(x, z) \in \langle \langle M \rangle_S \rangle_T$ follows from the sequence of arcs $(x_1, x_2), (x_2, x_3), \ldots, (x_{i-1}, x_i), (x_i, z) \in \langle M \rangle_S$.

6.1 Blocks

Definition 14. A block is the sensitive closure $\langle (x,y) \rangle_S$ of a single arc (x,y) such that $xy \in E$. A pathway of length k-1 in $V \times V$ from (a,b) to (c,d) is a sequence $(x_i,y_i), i=1,2,\ldots,k$ such that

- $(a,b) = (x_1, y_1), (c,d) = (x_k, y_k),$
- for every $i = 1, 2, \ldots, k, x_i y_i \in E$,
- for every i = 1, 2, ..., k 1, either $x_i = x_{i+1}$ and $y_i y_{i+1} \notin E$, or $y_i = y_{i+1}$ and $x_i x_{i+1} \notin E$.

The **distance** of (a,b) and (c,d) (denoted by $dist_{\Gamma}((a,b),(c,d))$) is the length of a shortest pathway between (a,b) and (c,d).

Proposition 21. Let $xy \in E$ be an edge of G. Then the block $\langle (x,y) \rangle_S$ determined by an orientation (x,y) of xy contains exactly those arcs (u,v) that are connected by pathways from (x,y) to (u,v). For every $(u,v) \in \langle (x,y) \rangle_S$, this arc defines the same block, i.e., $\langle (x,y) \rangle_S = \langle (u,v) \rangle_S$.

Proof. Define the graph $\Gamma_G = ((V \times V) \cap \{(x,y) : xy \in E\}, \{(x,y)(u,v) : (x=u,yv \notin E) \land (y=v,xu \notin E)\})$ that captures the sensitive-rule constellations. Then blocks are connected components of Γ_G . The concatenation of pathways from (x,y) to (u,v) and from (u,v) to (s,t) is a pathway from (x,y) to (s,t). Hence $\langle (u,v)\rangle_S \subseteq \langle (x,y)\rangle_S$ for every $(u,v) \in \langle (x,y)\rangle_S$. Since a pathway from (x,y) to (u,v) traversed in the opposite way is a pathway from (u,v) to (x,y), we get $\langle (x,y)\rangle_S = \langle (u,v)\rangle_S$.

Corollary. For an edge $xy \in E$, it is $\langle (y,x) \rangle_S = \langle (x,y) \rangle_S^{-1}$ and both $\langle (x,y) \rangle_S$ and $\langle (y,x) \rangle_S$ are faithful.

Lemma 4. Let $xy \in E$ be an edge of G. If the block $\langle (x,y) \rangle_S$ is antisymmetric, then it is also transitive, and hence $\langle (x,y) \rangle = \langle (x,y) \rangle_S$ is faithful and complete.

Proof. For the sake of brevity, denote $U = \langle (x,y) \rangle_S$. Suppose U is not transitive, i.e., there exist vertices $a,b,c \in V$ such that $(a,b),(b,c) \in U$ and $(a,c) \notin U$. Since U is faithful, $ab,bc \in E$. It follows from the Proposition above that $\langle (a,b) \rangle_S = U$, and hence there is a pathway from (a,b) to (b,c) in G. Let the choice of the transitivity violating triple a,b,c be such that the distance of (a,b) and (b,c) is the smallest possible.

If ac were not an edge of G, sensitivity of U would imply $(c,b) \in U$ and that would be a contradiction with the assumed antisymmetry of U. Thus $ac \in E$.

Let $(a, b) = (x_1, y_1), (x_2, y_2), \dots, (x_k, y_k) = (b, c)$ be a shortest pathway from (a, b) to (b, c) in G and let l be the largest index such that $y_l \neq c$. Note that $x_l = x_{l+1}$ and $y_i = c$ for all $i = l+1, \dots, k$. Set $\alpha = x_l$ and $\beta = y_l$.

Claim 22. For every $i = l + 1, \ldots, k, ax_i \in E$.

Proof of claim. If for any such i were $ax_i \notin E$, the sensitivity rule applied to $a, x_i, y_i = c$ would imply $ac \in U$ and a, b, c would not violate transitivity.

Claim 23. For every $i = l + 1, ..., k, (a, x_i) \in U$.

Proof of claim. We know that $(a, x_k = b) \in U$ and applying the sensitivity rule backwards on triples x_i, c, x_{i-1} for $i = k, k - 1, \ldots, l + 1$, the claim is proven.

Claim 24. It is $(a, \beta = y_e) \notin U$.

Proof of claim. If (a, β) were in U, the sensitivity rule applied to β, a, c would imply $(a, c) \in U$, what is assumed not be the case.

Now $a, \alpha = x_l, \beta = y_l$ is another transitivity violating example (as we have proved that $(a, \alpha) \in U, (a, \beta) \notin U$, and $(\alpha, \beta) \in U$ since it is included in the pathway). The sequence $(a, \alpha), (a, x_{l+2}), \ldots, (a, x_k = b), (x_2, y_2), \ldots, (x_l = \alpha, y_l = \beta)$ is a pathway from (a, α) to (α, β) of length $k - l - 1 + l - 1 = k - 2 < \text{dist}_{\Gamma}((a, b), (b, c))$, contradicting the choice of a, b, c.

6.2 Structure of transitive orientations

If G allows a transitive orientation T, each edge $xy \in E$ must be oriented one way or the other, and hence $\langle (x,y)\rangle_S \subseteq T$ or $\langle (y,x)\rangle_S \subseteq T$. Thus $\langle (x,y)\rangle_S$ must be antisymmetric for every edge $xy \in E$. The goal of this section is to show that this obvious necessary condition is also sufficient.

Theorem 25. A graph G is transitively orientable if and only if the block $\langle (x,y) \rangle_S$ is antisymmetric for every $xy \in E$.

The proof of the Theorem will follow from the following Lemma 5, which will also serve as a tool for finding a transitive orientation, if one exists.

Lemma 5. Let $M \subseteq V \times V$ be a faithful complete binary relation and let $xy \in E$ be an edge such that $\langle (x,y) \rangle_S$ is antisymmetric and $M \cap \{(x,y),(y,x)\} = \emptyset$. Then $\langle M \cup \{(x,y)\} \rangle$ is faithful.

Proof. Denote by $U = \langle (x,y) \rangle_S$. Then $U = \langle (x,y) \rangle$ follows from Lemma 4. Since $M \cap \{(x,y),(y,x)\} = \emptyset$, it follows from the structure of blocks that $M \cap (U \cup U^{-1}) = \emptyset$, and hence $\langle M \cup \{(x,y)\} \rangle_S = M \cup U$. Lemma 3 then implies that $\langle M \cup \{(x,y)\} \rangle = \langle \langle M \cup \{(x,y)\} \rangle_S \rangle_T = \langle M \cup U \rangle_T$.

Suppose for the contrary that $\langle M \cup U \rangle_T$ is not faithful. Then there exists a sequence of edges $x_1x_2, x_2x_3, \ldots, x_{k-1}x_k$ such that $(x_i, x_{i+1}) \in M \cup U$ for all $i = 1, 2, \ldots, k-1$ and $x_1x_k \notin E$. Since $x_2x_1 \in E$ and $x_kx_1 \notin E$, there is a $j, 2 \leq j < k$ such that $x_jx_1 \in E$ and $x_{j+1}x_1 \notin E$. Sensitivity of $M \cup U$ then implies that $x_jx_1 \in M \cup U$ and $M \cup U$ contains a directed cycle.

Let C be a shortest cycle in $M \cup U$. Since both M and U are transitive, the arcs of C alternatively come from M and U. The length of C is at least 4, because a cycle of length 2 would contradict the assumption that $M \cap U^{-1} = \emptyset$. No diagonal of C belongs to $M \cup U$, since any such diagonal would create a shorter cycle. Finally, all diagonals of C are edges of G, since otherwise the sensitivity of $M \cup U$ would imply that either some diagonal belongs to $M \cup U$, or some arc of the cycle belongs to $M \cap U^{-1}$.

Let now a, b, c, d be consecutive vertices of C such that $(a, b), (c, d) \in U$ and $(b, c) \in M$. Let the choice of C and of a, b, c, d be such that $\operatorname{dist}_{\Gamma}((a, b), (c, d))$ is minimum possible among all such choices. Note again that we have already observed that $ac, bd, ad \in E$, $\{(a, c), (c, a), (b, d), (d, b), (a, d)\} \cap (M \cup U) = \emptyset$ and $(d, a) \notin U$.

Consider a shortest pathway $(a,b)=(x_1,y_1),(x_2,y_2),\ldots,(x_k,y_k)=(c,d)$. Let l be the smallest index such that $y_l\neq b$ (i.e., $y_1=y_2=\cdots=y_{l-1}=b,x_{l-1}=x_l and x_1,x_2,\ldots,x_{l-1}$ are pair-wise different). Set $\alpha=x_l$ and $\beta=y_l$. We proceed with a sequence of observations.

Claim 26. For every $i = 1, 2, ..., l, x_i d \in E$.

Proof of claim. If $x_i d$ were a non-edge for some i, sensitivity would imply $(d, b) \in U$.

Claim 27. For every $i = 1, 2, ..., l, x_i c \in E$.

Proof of claim. If $x_j c$ were a non-edge for some j, sensitivity of U would imply $(x_j, d) \in U$, and hence $(x_i, d) \in U$ for all i = 1, 2, ..., l. Thus $(a, d) \in U$, contradicting the assumption.

Claim 28. It is $c\beta \in E$.

Proof of claim. Otherwise sensitivity applied to $c, \alpha = x_l, \beta = y_l$ would imply $(\alpha, c) \in U$, and hence $(x_i, c) \in U$ for all i = 1, 2, ..., l, and thus $(a, c) \in U$.

Claim 29. Now $(\beta, c) \in M$ follows from sensitivity of M applied to b, c, β .

Claim 30. For every $i = 1, 2, ..., l, x_i \beta \in E$.

Proof of claim. If $x_j\beta$ were a non-edge for some j, sensitivity of M would imply $(x_j,c) \in M$, hence we would get $(x_i,c) \in M$ for all $i=1,2,\ldots,l$, and also $(a,c) \in M$.

Claim 31. Sensitivity of U implies that $(x_i, \beta) \in U$ for all i = 1, 2, ..., l, and hence also $(a, \beta) \in U$.

Now we see that a, β, c, d, \ldots is a directed cycle in $M \cup U$ of the same length as C, while $\operatorname{dist}_{\Gamma}((a, \beta), (c, d)) \leq l - 2 + k - l = k - 2 < k - 1 = \operatorname{dist}_{\Gamma}((a, b), (c, d))$ since $(x_1, \beta), (x_2, \beta), \ldots, (x_{l-1}, \beta), (x_{l+1}, y_{l+1}), \ldots, (x_k, y_k)$ is a pathway from (a, β) to (c, d). This is the desired contradiction.

Proof of Theorem 25. We have already seen that if G is transitively orientable, each block must be asymmetric. For the opposite implication, suppose that G is such that each block $\langle (x,y)\rangle_S$, $xy\in E$, is asymmetric and suppose that $M\subseteq V\times V$ is a largest possible complete and faithful binary relation on V. If M is not whole, there is an edge $xy\in E$ which is not oriented by M, i.e., $M\cap\{(x,y),(y,x)\}=\emptyset$. Lemma 5 implies that $\langle M\cup\{(x,y)\}\rangle$ is a faithful complete relation, and it is clearly a strict superset of M. That would contradict the choice of M. Hence M is whole, and thus a transitive orientation of G.

6.3 Algorithmic aspects

Lemmas 2 and 3 also provide the correctness argument for a polynomial time algorithm for deciding if a graph is transitively orientable, and constructing such an orientation, if one exists.

Algorithm 4 Transitive Orientation

```
Require: A graph G = (V, E).
 1: M := \emptyset
 2: while M is not whole do
        let xy \in E be such that M \cap \{(x,y),(y,x)\} = \emptyset
        construct U = \langle (x, y) \rangle_S
 4:
        if U is not antisymmetric then
 5:
            return "G is not transitively orientable"
 6:
 7:
        \mathbf{else}
            M:=\langle M\cup U\rangle_T
 8:
 9:
        end if
10: end while
11: return "G is transitively orientable by M"
```

Visibility and contact representations of planar graphs

7.1 s-t numbering

Definition 15. An s-t numbering (also called a bipolar orientation) of a graph is an acyclic orientation of its edges which has exactly one source (a vertex with no in-coming arcs) and exactly one sink (a vertex with no out-going arcs).

Proposition 32. Every vertex 2-connected graph has an s-t numbering.

Proof. By induction on adding ears, using the Ear Decomposition Lemma. Given the starting cycle, choose two distinct vertices on it (to be the source and the sink) and orient the cycle as two directed paths from the source to the sink. The loop invariant will be that every vertex lies on a directed path from the source to the sink. When adding an ear, orient it in the direction from the source to the sink if both end-vertices of the ear lie on the same path from the source to the sink. If the end-vertices of the ear lie on different paths from the source to the sink, the ear may be oriented either way (but all of its edges in the same direction).

Theorem 33. Every vertex 2-connected plane graph has an s-t numbering and a noncrossing planar drawing such that

- i) every edge is drawn as a y-monotone curve (i.e., every horizontal line crosses the drawing of the edge in at most one point), and
- ii) the drawing of every edge is oriented upward in the s-t numbering.

This s-t numbering and a corresponding planar drawing can be constructed in polynomial time.

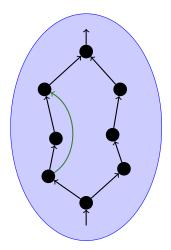
Comment. By saying a plane graph it is meant a planar graph with a given noncrossing drawing in the plane, and it is understood that only drawings which are homeomorphic to the given one are considered, including the choice of the outerface.

Proof. By Ear Decomposition Lemma, the given graph G can be constructed from the cycle bounding its outerface by adding ears. Choose two distinct vertices, say a and b, on this cycle, place them in the plane so that they have different y-coordinates, the coordinate of a being smaller than the coordinate of b, orient the two a-b paths forming the cycle from a to b and draw them as y-monotone paths from (the drawing of) a to (the drawing of) b.

Then continue adding the ears, orienting their edges and adding them to the drawing constructed while keeping the following loop invariant – the drawing is homeomorphic to the so far constructed part of G, it satisfies i) and ii), all vertices have distinct y-coordinates, and each face is bounded by two upward oriented paths connecting its vertices with the lowest and the highest y-coordinates (we will refer to these paths as the left one and the right one). Note that i) and ii) together imply that the drawing of any directed path is y-monotone.

When an ear is added, it is added inside a face of the so far constructed part of G. Direct the edges of the ear in the direction from the vertex with the lower y-coordinate to the vertex with the higher one (the end-vertices of the ear belong to the so far constructed part of G and so they have already been drawn). If the end-vertices belong to the same bounding path (the left one or the right one) of the face they should be draw in, draw the ear as a y-monotone curve contouring the bounding path. If the end-vertices belong to different

bounding paths, draw the ear as a y-monotone curve that contours the path which contains the lower endpoint and traverse the face to the other endpoint almost horizontally close to the y-coordinate of this other endpoint, in order to avoid crossings with other edges. It is easy to check that the loop invariant of the construction is fulfilled.



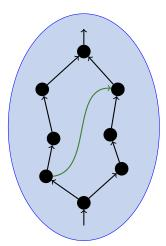


Figure 7.1: An illustration to adding an ear in the construction of an s-t numbering and a corresponding upward drawing.

7.2 Rectangle visibility representations

Definition 16. A rectangle visibility representation of a plane graph G is an arrangement of disjoint axes-aligned rectangles in the plane such that the (unions of) horizontal sides of the rectangles correspond to the vertices of G, the (unions of) vertical sides to the faces of G, and each rectangle corresponds to the edge joining the vertices containing the upper and lower sides of the rectangle, and at the same time to the dual edge joining the faces corresponding to the left and right sides of the rectangle.

Comment. In this section we allow multiple edges without explicitly talking about multigraphs. Moreover, we artificially choose two vertices on the boundary of the outerface and divide the outerface into two faces by "infinite" dummy edges starting in these points.

Theorem 34. Every planar vertex 2-connected graph has a rectangle visibility representation.

Proof. We in fact describe an algorithm how such a representation can be constructed. The bonus is that the construction runs in polynomial time. \Box

It is, however, necessary to prove that this Algorithm really outputs a rectangle visibility representation of G. This is done via a series of claims. The first ones talk about the upward drawing of G constructed in Step 1 and the dual graph G^* and its drawing inherited from the drawing of G.

Claim 35. Vertex number 1 and vertex number n are both on the boundary of the outerface of G (and also of G'). The face that gets the name A is the unbounded face and the face with the highest name, say Z, is the other face incident with the dummy edge 1n.

Claim 36. The orientation of G^* described in Step 4 is acyclic and A is its only source and Z is its only sink. Hence it is indeed an s-t numbering of G^* . To see this, note first that the edge AZ which crosses the dummy edge 1n cannot be involved in any directed cycle, as A is a source and Z is a sink in G^* . Next observe that a clock-wise oriented cycle in G^* would bound a region with at least one vertex of G inside and all edges of G crossing this cycle would be oriented from inside towards the outside of this region, hence, there would necessarily be a source of G in this region, and this would be different from the vertex 1. Similarly, a counter-clock-wise oriented cycle in G^* would bound a region that would contain a sink different from n. This would be a contradiction with the assumption that we were working with an s-t-numbering of G. Finally, a source different from A (a sink different from Z) in G^* would yield a directed cycle on the boundary of this face of G. A contradiction again.

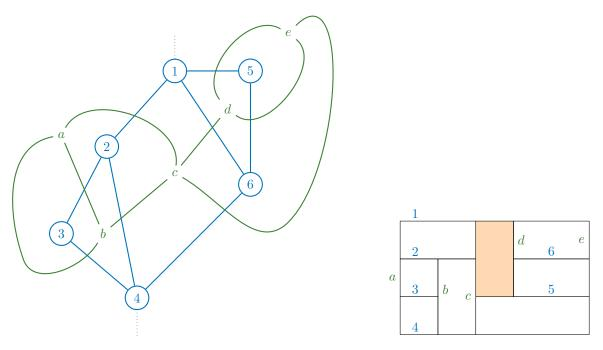


Figure 7.2: An example of a rectangle visibility representation of a planar graph. The highlighted rectangle in the representation corresponds to the primal edge 13 and dual edge cd.

Algorithm 5 RectangleVisibilityRep

Require: A planar graph G.

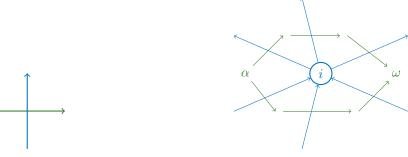
- 1: Construct an s-t numbering and a corresponding upward planar drawing as in Theorem 33.
- 2: Number the vertices as $1, \ldots, n$ according to their y-coordinates (1 is the lowest vertex, n is the highest one).
- 3: Add a dummy arc from 1 to n drawn to the right of the drawing of G, denote by G' the resulting graph.
- 4: Construct the dual graph G^* to G', and orient its edges so that each edge of G is crossed by its dual edge from left to right, while the added dummy edge is crossed from right to left. Let n^* be the number of vertices of G^* .
- 5: Consider a topological sorting of the vertices of G^* and name them A, B, \ldots according to this sorting.
- 6: Take a grid of size $n \times n^*$. For a vertex i of G, let $\alpha(\beta)$ be the face incident with i with the lowest (highest, respectively) name in the topological sorting of G^* . Represent i by a horizontal segment on the i-th line, starting at the vertical line α and ending on the vertical line β . For a face α of the drawing of G' (i.e., a vertex of the dual graph G^*), let i be its lowest vertex and j its highest vertex (with respect to the topological sorting of G). Represent α by a segment on the vertical line α , starting on the i-th horizontal line and ending on the j-th one.
- 7: return this representation.

Claim 37. The boundary of every face α of G consists of two directed paths, the left one and the right one, both connecting the vertex of the lowest number to the vertex of the highest number among the vertices of this face. We have seen this in the proof of Theorem 33.

Claim 38. For every vertex i of $G, i \neq 1, n$, the faces incident with i induce two directed paths in G^* , both connecting the face to the left of i to the face lying to the right of i, one of the paths passing through the faces for which i is their topmost vertex, the other one passing through the faces for which i is their lowest vertex. See Fig. 7.3 right.

In the next claims we prove that the collection of segments constructed in Step 6 defines a rectangle visibility representation of G.

Claim 39. Let i be a vertex of G, $i \neq 1, n$. Let α and ω be the faces to the left and to the right of i, respectively. Then the (horizontal) segment i touches the vertical segment for α from the right, it touches the vertical segment for β from the left, it is touched by the segments representing the faces lying on the upper path from α to β in G^* from above, and it is touched by the faces lying on the lower path from α to β in G^* from below. The



(a) Orientation of the dual edges.

(b) An example to the statement of Claim 38.

Figure 7.3: Examples for claims.

segment representing vertex 1 spans the whole range from A to Z and is only touched by vertical segments from above, while the segment representing n is only touched by vertical segments from below, and also spans the whole range from A to Z.

Claim 40. Let α be an inner face of G, i.e., a face not incident with the dummy edge 1n. The vertical segment representing α touches the horizontal segment representing its lowest vertex from above, it touches the segment representing its topmost vertex from below, it is touched by the segments representing the vertices on the left boundary path of α from the left and it is touched by the segments representing the vertices on the right boundary path of α from the right. The segment representing A is touched only from right, while the segment representing A is touched only from left, always by the appropriate horizontal segments.

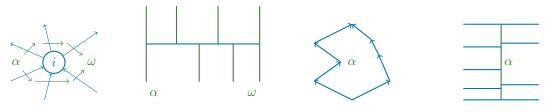


Figure 7.4: Illustration to Claims 39 and 40.

Claim 41. For every edge ij of G, let $\alpha\beta$ be its dual edge. Then the segments representing i, j, α and β bound a rectangle in the representation.

Claim 42. No two segments constructed in Step 6 cross each other. For suppose segment j crosses segment α . By the way the segments are constructed, this means that there exist vertices i, k, i < j < k, and $\beta, \gamma, \beta < \alpha < \gamma$, such that i is the lowest and k the topmost vertex of face α and β is the left and γ the right face incident with j. Consider the upward drawing of G and the horizontal stripe of vertices with their y-coordinates between i and k. The face α spans this stripe from its bottom to its top lines, and thus it lies either to the left or to the right of vertex i. Suppose it is to the left. The horizontal ray starting in vertex i and pointing to the left passes first through the face β and then crosses several faces until it finally crosses α . Since all edges of G it crosses on this way are directed upward, these faces form a path directed from α to β in G^* , which means that $\alpha < \beta$ in the topological sorting of G^* . Which is a contradiction.

Claim 43. The rectangles from Claim 41 are disjoint and fill in the base rectangle formed by segments A, Z, 1, n. This now follows from the previous claims. And this means that we have indeed constructed a rectangle visibility representation of G.

7.3 Grid Contact graphs

Definition 17. A graph is a **Grid Intersection graph** if it has an intersection

representation by vertical and horizontal segments in which no two segments of the same direction share a point (in other words, all vertical, as well as all horizontal, segments are pairwise disjoint). A graph is a **Grid Contact** graph if it has a Grid Intersection representation in which no two segments cross, i.e., any two non-disjoint segments only touch each other.

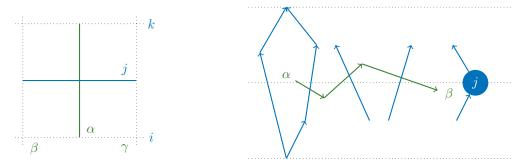


Figure 7.5: An illustration to Claim 42.

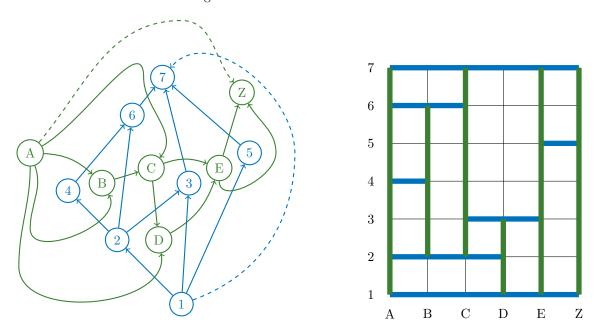


Figure 7.6: An overview of the construction by Algorithm RectangleVisibilityRep.

Proposition 44. Every grid intersection graph is bipartite. Moreover, every grid contact graph is planar.

Proof. The first claim is a simple observation. For the second claim, note that grid contact graphs form a subclass of triangle-free contact graphs of arc-connected regions in the plane. All such graphs are planar, since a non-crossing drawing can be constructed from a contact representation by selecting a point inside each region to represent its vertex, and connecting it to the contact points with the adjacent regions by curves inside the region.

Theorem 45. Every planar bipartite graph is a grid contact graph.

Proof. Given a planar bipartite graph $G = (A \cup B, E)$, consider a non-crossing drawing and extend it to a non-crossing drawing of a supergraph $G' = (A' \cup B', E')$ such that

- G is an induced subgraph of G',
- every face of the drawing of G' is bounded by a cycle of length 4 (i.e., G' is a so called quadrangulation),
- every vertex of G' has degree greater than 2, and
- no vertex of B is on the boundary of the outerface of G'.

Then construct the graph $\bar{G}=(A',\bar{E})$ by putting \bar{E} the diagonals of the faces of G' connecting their A'-vertices. It can be easily seen that G is vertex 2-connected and that the faces of \bar{G} are in 1-1 correspondence with the vertices of B'. Thus the segments of a rectangle visibility representation of \bar{G} constructed as in the proof of Theorem 34 form a grid contact representation of G'. Note the technical detail that the vertex (of B') that corresponds to the outerface of \bar{G} is represented by two vertical segments, not one. But this vertex does not belong to B, and so the segments corresponding to the vertices of G form a grid contact representation of G.

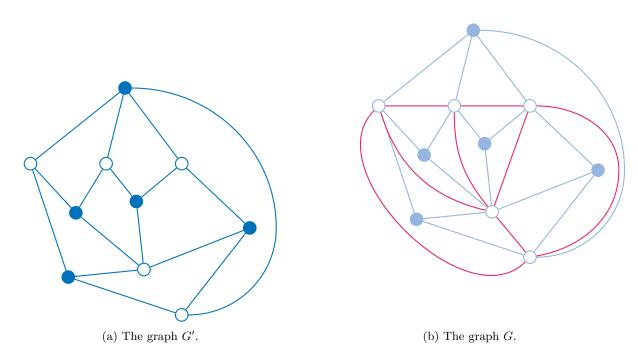


Figure 7.7: An illustration to the proof of Theorem 45.

Schnyder woods

8.1 Canonical ordering

Definition 18. Given a plane triangulation (i.e., a non-crossing embedding of a triangulation in the plane, which means that the outerface is fixed) G = (V, E), a canonical ordering of it is a numbering $1, 2, \ldots, n$ of its vertices such that

- i) the vertices of the outerface are 1, 2 and n = |V|,
- *ii)* for every i = 3, 4, ..., n 1,
 - a) the graph $G_i = G[1, 2, ..., i]$ is vertex 2-connected,
 - b) all vertices $j \leq i$ are drawn inside (or on the boundary) of the embedding of G_i inherited from the embedding of G,
 - c) all vertices j > i are drawn outside the embedding of G_i inherited from the embedding of G,
 - d) the neighbors of vertex i + 1 in G_i are lying consecutively on the boundary of G_i .

Theorem 46. Every triangulation has a canonical ordering.

Proof. By induction from n downto 3, assign the numbers to the vertices. Once $n, n-1, \ldots, i+1$ are assigned, choose as vertex i such a vertex on the boundary of G_i whose deletion from G_i leaves G_{i-1} vertex 2-connected. The only obstacle to preserving 2-connectedness is if i would be incident to a diagonal edge (an edge with both end-vertices on the boundary of the outerface, but which itself is not a part of the boundary). But there is always a vertex which is not incident with any diagonal (to observe this, consider a vertex which is incident with a shortest possible diagonal, with the length of a diagonal being measured by the number of vertices of the boundary that it cuts off of G_i). So assign i to a vertex (there may be more options) which is not incident to any diagonal. Then a), b) and c) are fulfilled for G_{i-1} . Note that d) follows from b) and c).

8.2 Schnyder woods

Algorithm 6 Schnyder

Require: A plane triangulation G = (V, E) and a canonical ordering of it.

- 1: **for** $i := 3 \dots n 1$ **do**
- 2: set b(i) to be the leftmost neighbor of i on the boundary of G_{i-1} , direct the edge ib(i) in this direction and color it blue;
- 3: set g(i) to be the rightmost neighbor of i on the boundary of G_{i-1} , direct the edge ig(i) in this direction and color it green;
- 4: set r(i) to be the neighbor of i with the highest number, direct the edge ig(i) in this direction and color it red
- 5: end for
- 6: **return** the orientation of G, the coloring of its edges and the mappings b, g and r.

Theorem 47. The blue edges form a tree rooted in vertex 1 and spanning the vertices 1, 3, ..., n-1, the green edges form a tree rooted in vertex 2 and spanning the vertices 2, 3, ..., n-1, and the red edges form a tree rooted in vertex n and spanning the vertices 3, ..., n. Every edge of G, except of 12, 1n, 2n, belongs to exactly one of these trees.

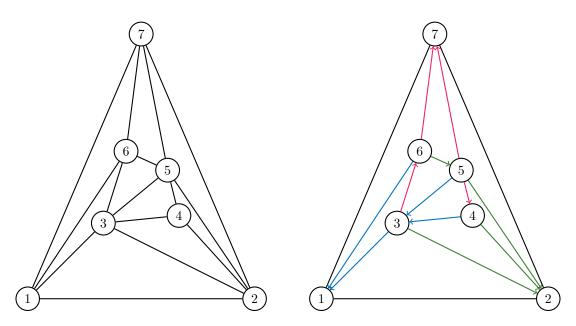


Figure 8.1: An illustration to canonical orderings and Schnyder woods.

Proof. Clear from the construction and properties of canonical orderings.

Corollary. The edges of a planar triangulation can be partitioned into edge sets of 3 trees and a triangle. Such a collection of three trees is called a **Schnyder wood** of G.

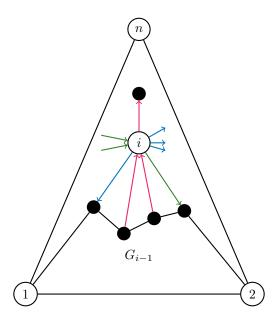


Figure 8.2: The rotation scheme of incoming and outgoing edges around a vertex in the Schnyder wood.

Proposition 48. Locally around every inner vertex of G, we see (in the counter-clock-wise order) one outgoing blue edge, several (or none) incoming red edges, one outgoing green edge, several (or none) incoming blue edges, one outgoing red edge, and several (or none) incoming green edges.

8.3 Triangle contact representations

Theorem 49 (de Fraysseix, Ossona de Mendez, Rosenstiehl). Every planar graph is a contact graph of isosceles triangles with horizontal bases.

Proof. It suffices to prove the theorem for triangulations, since every planar graph is an induced subgraph of a triangulation. Given a triangulation G = (V, E), fix an embedding and consider a canonical ordering with respect to this embedding, and run algorithm Schnyder on this canonical ordering. Draw n+1 = |V|+1 parallel horizontal lines and build triangles as follows:

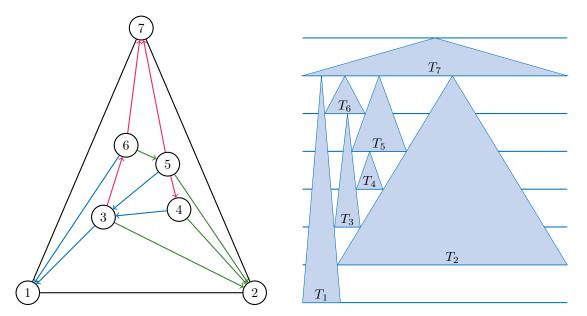


Figure 8.3: An illustration to contact representations by isosceles triangles.

- 1. Triangle T_i is isosceles and its base lies on the *i*-th line,
- 2. The peaks of T_1 and T_2 are on the (n+1)-st line, the left corner of T_2 touches the right side of T_1 ,
- 3. For every i = 1, 2, ..., n, the left corner of T_i lies on the right side of $T_{b(i)}$, the right corner of T_i lies on the left side of $T_{g(i)}$ and the peak of T_i lies on the r(i)-th line (on the (n+1)-st line for i = n).

Construct the triangles from T_1 to T_n . For T_1 , only the lines supporting its base and peak are prescribed, the triangle is free otherwise. For T_2 , the freedom is restricted only to the position of the right corner (which then determines the position of the peak). For i > 2, the triangles are then determined uniquely. The loop invariant of this inductive construction is that for i > 1, the upper boundary of the union of triangles T_1, T_2, \ldots, T_i is connected and the order in which the triangles appear on this boundary is the same as the order of the corresponding vertices appearing on the upper boundary of G_i . This implies that T_i is always placed in the way that it is touching the respective neighbors, but not crossing any triangle of the representation.

8.4 Drawing planar graphs on small grids

Theorem 50. Every planar n-vertex graph allows a straight-line non-crossing embedding on a grid of size $n \times n$.

Proof. It suffices to prove the theorem for planar triangulations. Given a triangulation G = (V, E), fix an embedding and consider a canonical ordering with respect to this embedding, and run algorithm Schnyder on this canonical ordering. Assign barycentric coordinates (x_i, y_i, z_i) to every vertex i = 3, 4, ..., n-1 as follows (see Fig. 8.4 for illustration): The triangle 12n is divided into three regions by the blue, green and red directed paths from i to the roots of the trees in the Schnyder wood. Let x_i be the number of vertices in the region bounded by the blue and green paths and the side 12, with the vertices on the green path being counted in, but not the vertices of the blue path. Similarly, y_i is the number of vertices in the region bounded by the blue and red paths and the side 1n, with the vertices on the blue path being counted in, but not the vertices of the red path, and z_i is the number of vertices in the region bounded by the red and green paths and the side n2, with the vertices on the red path being counted in, but not the vertices of the green one. Vertex i itself is not counted in neither of the regions.

Then every vertex except of i belongs to exactly one of the regions, end hence

$$x_i + y_i + z_i = n - 1$$

for every i. For i = 1, 2, and n, we set

$$x_1 = 0,$$
 $y_1 = 0,$ $z_1 = n - 1$
 $x_2 = 0,$ $y_2 = n - 1,$ $z_2 = 0$
 $x_n = n - 1,$ $y_n = 0,$ $z_n = 0$

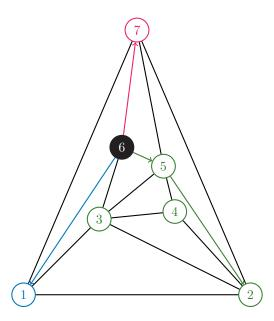


Figure 8.4: An illustration to the definition of barycentric coordinates from Schnyder woods. The green vertices are counted for the definition of x_6 , the blue one for the definition of y_6 and the red one for the definition of z_6 . Vertex 6 itself does not contribute to any of the coordinates.

Place vertex i in the point with barycentric coordinates (x_i, y_i, z_i) in a triangular $n \times n \times n$ grid (the lines of the grid have coordinates $0, 1, \ldots, n-1$). Draw the edges of G as straight-line segments connecting their vertices.

Claim 51. Consider a vertex $i \in \{3, 4, ..., n-1\}$. In the drawing constructed as above, the blue edge ib(i) is directed into the bottom-left sextant of i, the edge ig(i) is directed into the bottom-right sextant of i, and the edge ir(i) is directed into the top sextant of i.

Proof of claim. From the definition of the coordinates, it follows that $xb(i) \le x_i$, $yb(i) < y_i$ and $zb(i) \ge z_i$, and this implies the direction of the edge ib(i). Similarly for the others.

Claim 52. The rotation scheme of the edges around each vertex i in the barycentric drawing is the same as the rotation scheme of the edges incident to the same vertex in G.

Proof of claim. This follows by application of Claim 51 to the other end-vertices of the edges directed into i. \Box

Claim 53. The barycentric drawing is non-crossing and topologically equivalent to the plane embedding of G we started with.

Proof of claim. If the rotation schemes for all vertices of drawings of two 3-connected graphs are the same and one of the drawings is non-crossing, then so is the other one, and the drawings are topologically equivalent. \Box

8.5 Boxicity of graphs

Definition 19. The **boxicity** of a graph G, denoted by box(G), is the smallest integer d such that G is an intersection graph of boxes in \mathbb{R}^d (i.e., of d-dimensional intervals in the d-dimensional Euclidean space).

Proposition 54. For every graph G = (V, E), its boxicity is a correctly defined finite number. It equals the minimum number of interval graphs whose intersection is equal to G, i.e., the minimum number d for which sets $E_i \subseteq {V \choose 2}$, $i = 1, 2, \ldots, d$ exist, such that $E = \bigcup_{i=1}^d E_i$ and (V, E_i) is an interval graph for every $i = 1, 2, \ldots, d$.

Proof. An exercise. Proof the claim for graphs G which are not complete. For a complete graph, the boxicity is 0, which corresponds to the fact that the intersection of an empty set of subsets of a ground set (E, in this case) is by default set to be equal to the ground set itself.

8.6 Grid intersection graphs

Definition 20. A graph is a **Grid Intersection graph** if it has an intersection representation by vertical and horizontal segments in which no two segments of the same direction share a point (in other words, all vertical, as well as all horizontal, segments are pairwise disjoint).

It is easy to observe that every grid intersection graph has a grid intersection representation in which no two segments lie on the same line. Moreover, the exact x-coordinates of the vertical segments, nor the exact y-coordinates of the horizontal ones, are important, only their linear orders. Thus we assume that our bipartite graph $G = (A \cup B, E)$ has its vertices linearly ordered within the classes of bipartition, $A = \{a_1, a_2, \ldots, a_n\}, B = \{b_1, b_2, \ldots, b_m\}$. We further assume that the vertices of A are to be represented by vertical segments and the vertices of B by horizontal ones. We say that a grid intersection representation respects the orders of A and B if for every i < j, the x-coordinate of a_i is smaller than the x-coordinate of a_j , and the y-coordinate of b_i is smaller than the y-coordinate of b_i .

Theorem 55. The graph $G = (A \cup B, E)$ has a grid intersection representation that respects the linear orders of A and B if and only if there are no b indices b in

Proof. Exercise. \Box

It is easy (i.e., decidable in polynomial time) to check if a bipartite graph contains a volkswagen with respect to given linear orderings of the vertices in its classes of bipartition. We will see in the last class that it is NP-complete to decide if a given bipartite graph is a grid intersection graph, which means that it is NP-complete to decide if a given bipartite graph allows linear orderings of its classes of bipartition with respect to which there is no volkswagen. The following problem is thus quite interesting in this context.

Open problem: Given a bipartite graph with one class of bipartition linearly ordered. How difficult is to decide if the other class of bipartition can be linearly ordered so that there is no volkswagen with respect to these orderings?

Theorem 56 (Bellantoni, Hartman, Przytycka, Whitesides). Every bipartite graph of boxicity 2 is a grid intersection graph.

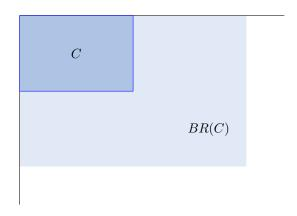


Figure 8.5: An illustration to the definition of region BR(C).

Sketch of proof. Suppose $G = (A \cup B, E)$ is a bipartite graph and let $\mathcal{R} = \{R(u) : u \in A \cup B\}$ be an intersection representation of G by axes-parallel rectangles in the plane. For a rectangle C in the plane, we define regions BL(C), BR(C), TL(C), TR(C) as follows: BR(C) contains all points with x-coordinate greater than the x-coordinate of the left side of C, with y-coordinate smaller than the y-coordinate of the top side of C, but which do not lie inside the rectangle C. The other regions (BL standing for Bottom-Left, TL standing for Top-Left, and TR standing for Top-Right) are defined in a similar way. Then define two binary relations, one on A, the other one on B, as follows

$$\begin{array}{lll} a_1 <_R a_2 & \Leftrightarrow & R(a_1) \cap BR(R(a_2)) \neq \emptyset & \text{ for } a_1, a_2 \in A, \\ b_1 <_R b_2 & \Leftrightarrow & R(b_1) \cap BL(R(b_2)) \neq \emptyset & \text{ for } b_1, b_2 \in B. \end{array}$$

Claim 57. Both relations $<_R$ and $<_L$ are antireflexive, antisymmetric and acyclic. It follows that the transitive closures $<_R^T$ and $<_L^T$ of $<_R$ and $<_L$, respectively, are partial orders.

Let $<_R^*$ and $<_L^*$ be topological sortings of $<_R^T$ and $<_L^T$, respectively.

Claim 58. With respect to the linear orderings $<_R^*$ and $<_L^*$ of its classes of bipartition, G has no volkswagens. Hence G has a grid intersection representation respecting these orders by Theorem 55.

34

String graphs

Definition 21. String graphs are intersection graphs on arbitrary lines in plane.

Definition 22. OuterString class is a class of graphs which are represented by intersection graphs of lines starting from a circle boundary and growing arbitrarily inside the circle. Then constrained outer strings is class containing graphs that are outer strings but also it is determined the order of lines appearance on the circle.

[TODO: Create some pictures.]

Theorem 59. For $n \geq 4$ the complement of C_n , $-C_n \notin constrained$ -outerstring.

Proof. We proceed by induction on n. First we start by n = 4. Where if we draw the graph and because on the circle the two opposite nodes have to connect somewhere, but not cross any other. That is impossible.

For greater n>4 suppose for contrary that $-C_n$ has a representation. Take such with smallest number of crossing number. Then we create two more graphs $-C_{i+1}=-C_n[1,2,\ldots,i]$ and $-C_{n-1+1}=-C_n[i,i+1,\ldots,n]$ since $n\geq 5$ both have size at least 4 but less than the $-C_n$ but we know that one of them don't have a representation.

Theorem 60. Recognition of STRING is NP-hard.

Proof. The proof is done by creating a transformation of Planar 3-SAT to RECOG

(STRING). We won't go deeper into the proof, but shortly as usual you create some gadgets for variables and for clauses. Then you need to bind them. After that you use the planarity of 3-SAT to create a graph that is representable as a STRING graph only if the SAT is satisfied. That is it abuses the previously mentioned theorem.

Also it can be done by straight lines. Therefore also recognition of GI is NP-complete.

Theorem 61. RECOG(SEG), RECOG(CONV) are in $\exists \mathbb{R} \subseteq PSPACE$.

This can be proven by the following $\exists \mathbb{R}$ problem. We are given n polynoms p_1, \ldots, p_n for n variables x_1, \ldots, x_n . The question is then whether there exists such assignment to $x_1, \ldots, x_n \in \mathbb{R}$ that all polynoms are non-negative.

Proof. We will represent G for each $u \in V(G)$ as M_u convex set. Then we set points $\forall uv \in E(G) : P_{uv} = (x_{uv}, y_{uv})$. After that we take a convex hull of all inner points. Therefore we denote $M'_u = \operatorname{conv}(P_{uv}|v \in N_G(v))$. Now $(M'_u|u \in V(G))$ is convex representation of G.

If $M_u \cap M_v \neq \emptyset \Rightarrow P_u v \in M_u' \cap M_v' \neq \emptyset$ if $uv \notin E(G)$ there exists a line separating these two convex hulls. This line can be prescribed as a polynom. Therefore these polynoms must be negative for all non-edges.

For the RECOG(SEG) we may use similar trick.

Comment. If $G \in STRING$ then mwe must find such lines instead of nodes, but if we pick points representing edges then the graph is planar. So we must guess such planar graph H and then the paths. But this is not enough for NP since the polynomial is dependent on the size of the unknown H.

Definition 23. STR(n) is min k such that $\forall G \in STRING \ |V(G)| = n$ there exists STRING representation with at most k crossing points.

Definition 24. AT-graf is $(G = (V, E), R \subset {E \choose 2})$ and it is (weakly) realisable if there exists drawing D of a graph G in the plane s.t. $\forall e, f \in E(G) : D_e \cap D_f \neq \emptyset \Rightarrow \{e, f\} \in R$.

Observation. $R = \emptyset$ then (G, \emptyset) is realisable iff G is planar.

Definition 25. AT(n) is min k s.t. \forall realisable AT-graf with n = |E(G)| is realisable with at most k crossing points.

Theorem 62. $STR(n) \sim AT(n)$.

Proof. " \Rightarrow " Let $G \in \text{STRING}$ and |V(G)| = n, G needs STR(n) crossing points. Lets take such representation $\forall u, v \in V(G)$ where $u \neq v$ and $uv \in E(G)$ we select point $P_{uv} \in S_u \cap S_v$ and say that these are nodes of the new graph G'. S_u is a line representing $U \in V(G)$.

TODO: finish the proof

Theorem 63. $AT(n) \ge 2^{cn}$ for constant c.

Proof. We will create a certain type of a graph depicted on the picture.

[TODO: Finsih the proof and create a picture.]

Theorem 64. $RECOG(STRING) \in NP$.

This will be shown in the second part of this course.

Theorem 65. $AT(n) \leq n \cdot 2^n$.

[TODO: Finish the proof and also state supporting lemma.]

Part II Geometric Representations of Graphs II

Chapter 10

$STRING \in NP$

Now we will take a look at recognition of STRING graphs. Mainly that this problem is indeed in NP. We have already shown in the first part that STRING-recognition is NP-hard. The main problem is that some string graphs require representation with exponentially many crossings. Which is not possible to guess in an NP algorithm.

Also we have shown (Schaeffer and Štěfanovič) result that any string graph has a representation with at most exponentially many crossings.

Before we continue lets give us an example of a graph and its STRING representation which can be seen on Fig. 10.1.

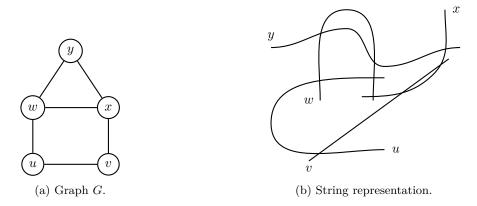


Figure 10.1: Example of a STRING graph.

Firstly lets define another problem which can be converted from STRING-recognition.

10.1 Weak AT-realization

The **INPUT** is a graph G = (V, E) and $R \subseteq {E \choose 2}$. The **GOAL** is to find a drawing of G where only the pairs of edges from R are allowed to cross.

Note that AT stands for abstract topological and weak means that the pairs do **not hove** to cross, only they can.

For now the drawing is somewhat basic. That is no edges crosses through a vertex. Vertices are points and edges are curves.

10.2 Reduction of STRING-recognition to Weak AT-realization

For a given graph $G=(V_G,E_G)$ we define the following graph $H=(V_H,E_H)$ and R. $V_H=V_G\cup E_G$ and $E_H=\{\{v,e\},v\in V_G,e\in E_G,v\in e\}$. Lets see an example on Fig. 10.2. We may see that the graph is obtained by subdividing all edges.

Lastly we define $R = \{\{\{v, e\}, \{w, f\}\}, \{v, w\} \in E_G\}.$

Claim 66. G is a STRING graph \Leftrightarrow (H,R) has Weak AT-realization.

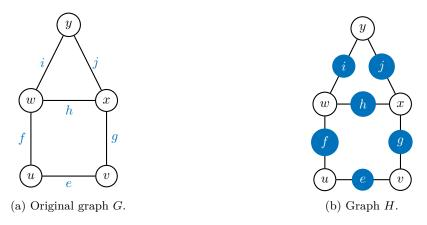


Figure 10.2: Creating H from G.

Proof. " \Rightarrow " Suppose G is a STRING graph. Pick endpoints as vertices and crossings as edge-vertices of H. Choose these arbitrary (see Fig. 10.3a for an example). The edges will follow the lines in a STRING representation.

" \Leftarrow " Suppose (H,R) has a Weak AT-realization. See that H is bipartite. Now represent it by going from the vertex alongside every edge to the edge-vertices of H and almost return to the vertex. See Fig. 10.3b for an example. It is easily observable that when lines cross then indeed they need be connected by an edge.

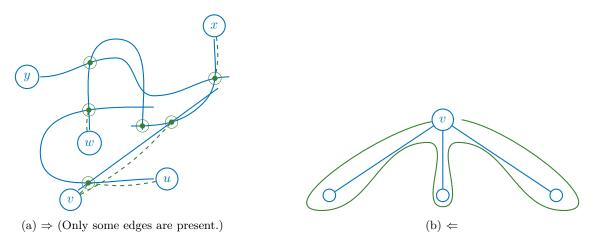


Figure 10.3: Examples for the proof.

10.2.1 Test Weak AT-realization in NP

Firstly we will write down all our assumption about the drawing we will be using.

- 1. We are on the sphere.
- 2. Vertex v is drawn as an open disc D_v (also we will denote ∂D_v as the boundary of D_v and $\overline{D_v}$ as the closure of D_v , i.e. $\overline{D_v} = D_v \cup \partial D_v$).
- 3. An edge $e = \{v, w\}$ is represented by a curve γ_e connecting a point from ∂D_v to a point from ∂D_w otherwise γ_e is disjoint from $\bigcup_{x \in V} \overline{D_x}$.
- 4. For $e \neq f \gamma_e$ and γ_f have distinct endpoints.

We can easily see that these assumption are not restricting since it can be switch to "normal" drawing we are using by shrinking the discs to single points and switch back by expanding the single points.

Now we will proceed with the first part of the algorithm 7.

Before we continue with the full algorithm we will take a short topological detour to some definitions and facts.

39

Algorithm 7 NP algorithm for testing Weak AT-realization.

Require: $G = (V, E), R \subseteq {E \choose 2}$

- 1: $\forall v \in V$: choose D_v (so that $v \neq w$ have $\overline{D_v} \cap \overline{D_w} = \emptyset$).
- 2: For any edge $e \in E$ incident to $v \in V$: choose an endpoint of γ_e on ∂D_v .

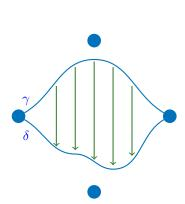
3: ...

10.2.2 Topological detour

Definition 26. $S := (sphere) \setminus \bigcup_{v \in V} D_v$. Which is a compact surface with boundary.

Definition 27. S – curve is a curve in S with endpoints in the ∂S and no other point in ∂S .

Definition 28. Two S-curves γ, δ are **isotopic** (written as $\gamma \sim \delta$) if γ and δ have the same endpoints and γ can be transformed into δ by a continuous deformations of S which fixes the boundary.



 δ'

(b) Counterexample of non-isotopic $\gamma \nsim \delta$ and example of isotopic $\gamma \sim \delta'$, since we are on the sphere.

(a) Example of S-curves γ, δ that are isotopic.

Figure 10.4: Example of isotopic and non-isotopic S-curves.

Definition 29. For two S-curves γ_1, γ_2 the intersection number $i(\gamma_1, \gamma_2)$ is

$$\min_{\delta_1 \sim \gamma_1, \delta_2 \sim \gamma_2} |\delta_1 \cap \delta_2|.$$

Fact. Let $\gamma_1, \ldots, \gamma_n$ be S-curves. Then there are S-curves $\delta_1, \ldots, \delta_n$ s.t.

- 1. $\delta_i \sim \gamma_i$ for $i = 1, \ldots, n$,
- 2. $|\delta_i \cap \delta_j| = i(\gamma_i, \gamma_j)$ for $i \neq j \in \{1, \dots, n\}$.

With all these definitions we will choose the following triangulation $T = (V_T, E_T)$ of S:

- 1. $\forall v \in V : \partial D_v$ has three vertices and three edges of T.
- 2. There are no other vertices of T, the remaining edges are chosen arbitrarily as S-curves, so that S is partitioned into triangle faces.
- 3. Vertices of T do not coincide with endpoints of $\gamma_e, e \in E$ from algorithm.

Definition 30. An S-curve γ is normal w.r.t. T if

- 1. The endpoints of γ are distinct from V_T .
- 2. Any point where an edge of T meets γ is either an endpoint of γ or a proper crossing (no touching is allowed).
- 3. γ does not have two consecutive crossings with any edge of T.
- 4. γ does not cross the same edge of T no more than $(2^{|E_T|+|E|})$ -times.

Claim 67. If G has a weak AT-realization, then it has a realization where each γ_e is normal w.r.t. T.

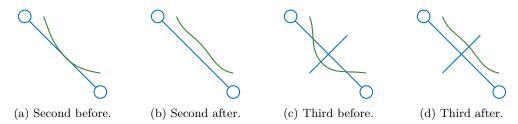


Figure 10.5: Examples for the proof.

Proof. Take AT with minimum number of crossings. 1. is satisfied by the definition. 2. otherwise minimality is broken (see Fig. 10.5a and 10.5b), 3. again the minimality is broken (see Fig. 10.5c and 10.5d) and lastly 4. follows from GRG1.

Definition 31. Let γ be an S-curve, normal w.r.t T for $e \in E_T : c_e(\gamma) := |e \cap \gamma|$.

Sometimes when we will be talking about γ_e for some $e \in E$ then for $f \in E_T$ we will denote $c_f(e)$ short for $c_f(\gamma_e)$. Also in the context we will sometimes leave out γ_e and only have c_f or c_{uv} if $f = \{u, v\}$.

Claim 68. The numbers $(c_f(e))_{f \in E_T}$ determine γ_e up to isotopy.

10.2.3 Word equations

Before we showcase the proof we will show us a quick introduction to word algebra and its equations. We will be considering a finite alphabet $\mathcal{A} = \{a, b, c, ...\}$ and variables $\mathcal{V} = \{X, Y, ...\}$. Each variable $X \in V$ has prescribed length $l(X) \in \mathbb{N}_0$ and represents a word over \mathcal{A} of length l(X).

Example. $A = \{a, b\}, V = \{X, Y\}, l(X) = 2, l(Y) = 3 \text{ and the equation is:}$

$$XXa = XY$$

where the operation is concatenation. One simple solution is X := ba and Y := baa.

We may see that having one equation or a whole system of equation is the same. As we can see here:

$$L_1 = R_1$$

$$L_2 = R_2 \Leftrightarrow L_1 L_2 \cdots = R_1 R_2 \dots$$

$$\vdots$$

Also it may be that the size of a solution can be even exponential. But there is usually a repeating pattern. We can examine the following example to see that it is indeed true.

$$\begin{array}{rcl} X_1 & = & \mathbf{a} \\ X_2 & = & X_1 X_1 \\ X_3 & = & X_2 X_2 \\ & \vdots \end{array}$$

Fact. There is an encoding ("LZ-encoding") such that for any system of word equations we can in **polynomial** time (in $|A| + |V| + |equations| + \sum_{X \in \mathcal{V}} \log |l(X)|$) determine if a solution exists and compute the LZ-encoding of the lexicographically smallest solution.

Fact. From the LZ-encoding of a word $X \in \mathcal{A}^*$ we can compute the number of occurrences of any symbol $a \in \mathcal{A}$ in X.

LZ-encoding

Shortly we will talk about the exact LZ-encoding. Firstly for a word $a_1 a_2 a_3 \dots a_n \in \mathcal{A}^*$, the **LZ-factorization** is an expresion of the form $a_1 a_2 a_3 \dots a_n = b_1 X_1 b_2 X_2 b_3 X_3 \dots b_n X_n$ where X_i is the longest possible sub-word that also occurs in $b_1 X_1 b_2 X_2 b_3 X_3 \dots b_i$.

Then for LZ-encoding we replace each X_i with a point to previous occurrence and the length of X_i .

Example. Here is a simple example of converting a word to LZ-factorization and then to LZ-encoding.

1	2	3	4	5	6	7	8	9	10
a	a	b	a	b	a	a	b	b	b
a	X_1	b	X_2		a	X_3		b	X_4
a	(1, 1)	b	(2, 2)		a	(2, 2)		b	(3,1)

Now we will return back to the claim.

Proof of claim 68. To clarify this we must showcase the following two points.

- 1. Verify that for every $e \in E$, the numbers $(c_f(e), f \in E_T)$ actually describe a curve γ_e normal to T, with correct endpoints.
 - Choose $e \in E$, check that for $f \in E_T$ belonging to ∂S we have

$$c_f(e) = \begin{cases} 1 & \text{if } f \text{ contains an endpoint of } \partial \mathcal{S} \\ 0 & \text{otherwise} \end{cases}$$

• For every face $t = \{x, y, z\}$ of T we can see that the number of connections from xy to xz is equal to $\frac{c_{xy} + c_{xz} - c_{xz}}{2}$, therefore we must check that the number is in \mathbb{N}_0 for every face t and every pair of edges xy, xz and yz.

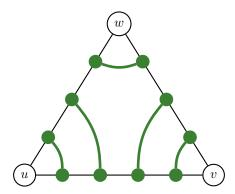


Figure 10.6: Example of connecting the triangle face edges.

• Also we need to verify that this gives a correct curve γ_e , therefore no loops are present. For which we will use word equations $\mathcal{A} = \{\mathbf{a}, \mathbf{b}\}$. For every $f = \{u, v\} \in E_T$ we will introduce two variables X_{uv} and X_{vu} for which $l(X_{uv}) = l(X_{vu}) = c_{uv}(e)$. For every face $t = \{u, v, w\}$ and vertex $u \in t$ we will introduce variables Y_{ut} and Y_{tu} , where $l(Y_{ut}) = l(Y_{tu}) = \frac{c_{uv} + c_{uw} - c_{wv}}{2}$. The equations will be as follows. For every $\{u, v\} = f \in E_T$, $f \in \partial \mathcal{S}$:

$$X_{uv} = X_{vu} = \begin{cases} b & \text{if } f \text{ contains an endpoint of } \partial \mathcal{S} \\ \emptyset & \text{otherwise} \end{cases}$$

and for every face $t = \{u, v, w\}$ and edge $\{u, v\}$ we will have:

$$X_{uv} = Y_{ut}Y_{tv}, X_{vu} = Y_{vt}Y_{tu}.$$

Observation. If γ_e is a single connected curve, the system has a unique solution (all b's). Otherwise, there is a solution containing a, we can find it efficiently.

- 2. Verify that for each $e_1, e_2 \in E, e_1 \neq e_2, \{e_1, e_2\} \notin R$ have $i(\gamma_{e_1}, \gamma_{e_1}) = 0$.
 - Now we will denote $c_{uv} := c_{uv}(e_1) + c_{uv}(e_2)$ and then we will check that correctness as we did before.
 - Next we also introduce similiar word equations. For alphabet $\mathcal{A} = \{a, b, c\}$ and variables $X_{uv}, X_{vu}, Y_{ut}, Y_{tu}$ as was defined earlier. Only the length is different, for example $l(X_{uv}) = c_{uv}(e_1) + c_{vu}(e_2)$ and similarly for $l(Y_{ut}) = \dots$

For the first equations it will be more tricky since we can have both e_1 and e_2 intersecting $f \in E_T, f \subseteq \partial S$. Otherwise it is straightforward how it is defined.

For the next equations it will remain the same, which is $X_{uv} = Y_{ut}Y_{tv}, X_{vu} = Y_{vt}Y_{tu}$.

• Lastly we need to verify X_{uv} has $c_{uv}(e_1)$ occurrences of b and also $c_{uv}(e_2)$ occurrences of c.

By all these steps we have finished the proof that Weak AT-realization is in NP, because we only need to guess the numbers $c_{uv}(e)$ and add it to the NP algorithm 8, because with that we can in polynomial time check it is correct.

Algorithm 8 NP algorithm for testing Weak AT-realization.

Require: $G = (V, E), R \subseteq {E \choose 2}$

- 1: $\forall v \in V$: choose D_v (so that $v \neq w$ have $\overline{D_v} \cap \overline{D_w} = \emptyset$). 2: For any edge $e \in E$ incident to $v \in V$: choose an endpoint of γ_e on ∂D_v .
- 3: Create a triangulation T.
- 4: Guess all the numbers $c_f(e)$.

Chapter 11

χ -boundedness

Notation. $\chi(G) = chromatic number G and \omega(G) = is the maximal clique in G.$

Observation. $\forall G : \chi(G) \geq \omega(G)$.

Definition 32. Graph class C is χ -bounded if $\exists f : \mathbb{N} \to \mathbb{N}$ s.t. $\forall G \in C : \chi(G) \leq f(\omega(G))$.

 $Example. \chi$ -omezené třídy: úplné grafy, rovinné grafy (funkce f je konstantní), perfektní grafy.

Observation. Intervalové, permutační, chordální, comparability, ... jsou perfektní a tudíž i χ -omezené.

11.1 χ -boundedness of CIRC graphs

Observation. Circular-Arc grafy splňují: $\chi(G) \leq 2\omega(G)$.

Proof. Na kružnici máme intervaly. V jednom bodě kružnici rozstřihneme a obarvíme $\omega(G)$ barvami. Potom už máme jen intervalový graf, který je perfektní.

Definition 33. Následující definice jsou si ekvivalentní:

- $G \in CIR$.
- G je průnikový graf sečen v kružnici.
- G je průnikový graf půlkružnic nad x-ovou osou.
- G se dá reprezentovat posloupností čísel, kde se každé číslo $1, \ldots, n$ vyskytuje právě dvakrát a platí, že vrcholy v_i, v_j spolu sousedí právě když ta posloupnost obsahuje podposloupnost i, j, i, j nebo j, i, j, i.

Theorem 69. CIR je χ -omezená.

Notation. Pro $k \in \mathbb{N}$ definition $CIR(k) := \{G \in CIR : \omega(G) \leq k\}.$

Observation. $CIR(k) \subseteq CIR(k+1) \subseteq \cdots \subseteq CIR$.

Chceme dokázat, že $(\forall k \in \mathbb{N})$ $(\exists f(k) \in \mathbb{N})$: $\forall G \in CIR(k)$ platí, že $\chi(G) \leq f(k)$.

Definition 34. Mějme $G \in CIR$ reprezentovaný jako průnikový graf půlkružnic. Pro $p, q \in \mathbb{N}_0$ (p,q)konfigurace je množina p+q vrcholů $x_1, \ldots, x_p, y_1, \ldots, y_q$ takové, že půlkružnice mají tuto vzájemnou polohu
zobrazenou na obrázku 11.1.

Notation. $CIR(k, p, q) = \{G \in CIR, \omega(G) \leq k, G \text{ m\'a reprezentaci bez } (p, q) \text{-konfigurace} \}.$

Observation. Pro p > k a libovolné $q \in \mathbb{N}_0$: CIR(k, p, q) = CIR(k).

Claim 70. $\forall k \in \mathbb{N} \ \forall p, q \in \mathbb{N}_0 \ \exists g(k, p, q) \in \mathbb{N} \ t.\check{z}. \ \forall G \in CIR(k, p, q) : \chi(G) \leq g(k, p, q).$

Observation. Důkazem tohoto tvrzení platí věta.

Proof. Dané tvrzení dokážeme pomocí dvojité indukce: Indukcí podle $p \in \mathbb{N}_0$:

Lemma 6. $\forall G \in \mathit{CIR}(k,0,q) : \chi(G) \leq k(q-1) \ \mathit{pro} \ q \geq 2.$

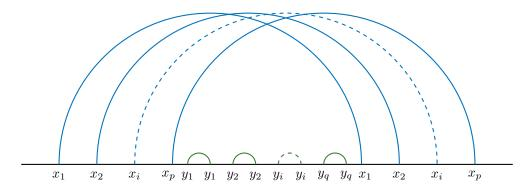


Figure 11.1: Definice (p-q)-konfigurace.

 $Proof\ of\ lemma.$ Indukcí podle $q\in\mathbb{N}_0$. Pokud q=2 tak můžeme pozorovat, že všechny obloučky protínají společnou souvislou přímku. Tím pádem $\forall k: \mathrm{CIR}(k,0,2)\subseteq\mathrm{PER}$ které jsou perfektní.

Nyní necht q > 2. Necht $G \in CIR(k,0,q)$, vrcholy G rozdělíme na 2 části V_1,V_2 tak, že

- V_1 bude indukovat graf z CIR(k, 0, 2) a
- V_2 bude indukovat graf z CIR(k, 0, q 1).

Označme π jakožto nejpravější levý konec obloučku. Potom V_1 jsou vrcholy, které mají levý konec vlevo od π . A V_2 jsou vrcholy, které mají levý konec napravo od π . Pak už použijeme indukci.

Lemma 7. Nechť $p \ge 1, q \ge 1$. Potom $\forall G \in CIR(k, p, q)$: vrcholy G lze rozdělit na 2 části V_A, V_B tak, že každá komponenta $G[V_A]$ i $G[V_B]$ patří do CIR(k, p - 1, 2q + 1).

Corollary. Lze vzít g(k, p, q) = g(k, p - 1, 2q + 1) tedy tvrzení pak platí.

 $Proof\ of\ lemma$. Mějme $G\in CIR(k,p,q)$. BÚNO: G je souvislý a máme danou reprezentaci. Nechť x_0 je vrchol G jehož oblouček má nejlevější levý konec. Definujeme $V_i:=\{x\in V(G): \text{ nejkratší cesta v } G \text{ od } x_0 \text{ do } x \text{ má délku } i\}$.

Observation. Pokud vede hrana $z V_i$ do V_j tak $|i - j| \le 1$.

Observation. Z každého vrcholu V_{i+1} vede aspoň 1 hrana do V_i .

Nyní tvrdíme, že žádná komponenta $G[V_i]$ neobsahuje (p-1, 2q+1)-konfiguraci.

Nechť C je komponenta $G[V_i]$ pro spor obsahující (p-1,2q+1)-konfiguraci. Označme y_{q+1} nějaký oblouček w musí protnout y_{q+1} , tedy $w \in V_{i-1}$. Aspoň jeden konec je mimo C. $V_{i-1} = V_0$ tedy hotovo. Kdyby měl oba konce v C, tak nelze protnout oblouček z V_{i-2} .

Nyní nechť $x_1,\ldots,x_{p-1},y_1,\ldots,y_{2q+1}$ je (p-1,2q+1)-konfigurace. Nechť I je interval mezi nejlevějším a nejpravějším koncem obloučku vC.

Observation. Každý soused $w \in V_{i-1}$ vrcholu y_{q+1} musí mít jeden konec mimo I.

Potom $w, x_1, \ldots, x_{p-1}, y_1, \ldots, y_q$ nebo $w, x_1, \ldots, x_{p-1}, y_{q+2}, \ldots, y_{2q+1}$ je (p,q)-konfigurace v G, což je spor. Závěrem $V_A := \bigcup_{i \text{ sudé}} V_i$ a $V_B := \bigcup_{i \text{ liché}} V_i$.

11.2 χ -unboundedness of SEG graphs

Definition 35. SEG is the class of graphs of intersection graphs of segments in the plane.

Now the question might be if SEG graphs are χ -bounded or not. This was firstly stated by Erdös. The answer came later by the following theorem.

Theorem 71 (Pawlik, Kozik, Krawczyk, Lagos, Micek, Trotter, Wolezak, 2012). $\forall k \in \mathbb{N}$ there exists triangle-free graph $G_k \in SEG$ with $\chi(G_k) \geq k$.

Definition 36. *L-curve* is a union of a horizontal and vertical segment sharing a common bottom-left endpoint. *L-graph* is an intersection graph of *L-curves*.

Theorem 72. Any L-graph is also SEG-graph.

Proof. Suppose $\mathcal{L} = \{l_1, l_2, \dots, l_n\}$ is a set of L-curves, we will show by induction on $|\mathcal{L}| = n$ that there is a set $\mathcal{S} = \{s_1, s_2, \dots, s_n\}$ of segments s.t. $l_i \cap l_j \neq \emptyset \Leftrightarrow s_i \cap s_j \neq \emptyset$, and moreover:

- 1. all s_1, \ldots, s_n lie in the half plane below the x-axis;
- 2. s_i touches the x-axis if and only if l_i can be extended upwards to infinity without crossing any other $l_j \in \mathcal{L}$;
- 3. left-to-right order of s_i 's touching the x-axis is the same as for l_i 's.

Now for n=1 it is simple, see Fig. 11.2, and for n>1 without loss of generality l_n has topmost horizontal part. By induction we represent $\mathcal{L}' = \{l_1, \ldots, l_{n-1}\}$ by $\mathcal{S}' = \{s_1, \ldots, s_{n-1}\}$ then

- 1. shorten the s_i if l_i no longer can extend upwards and
- 2. insert s_n touching x-axis, nearly horizontal. See Fig. 11.3.



Figure 11.2: Simple of start for an induction.

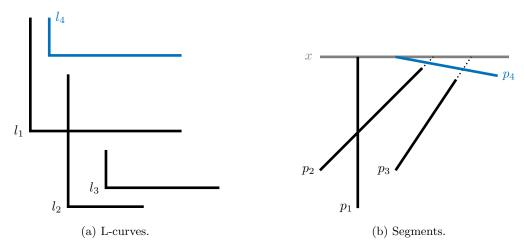


Figure 11.3: Simple example for conversion.

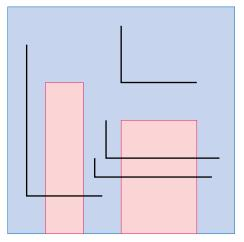
Proof of theorem 71. In fact we show that $\forall k \in \mathbb{N}$ there exists triangle-free L-graph G_k with $\chi(G_k) \geq k$.

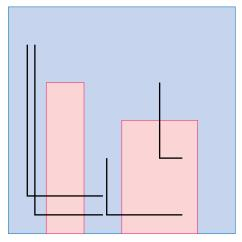
Definition 37. A configuration is

- 1. a collection of L-curves inside the unit square $[0,1] \times [0,1]$, whose intersection graph is triangle-free;
- 2. a set $\{P_1, \ldots, P_m\}$ of "probes" which are pairwise disjoint rectangles inside $[0,1] \times [0,1]$ touching its bottom boundary;
- 3. any L-shape from the collection intersecting a probe P_i must cross it from left to right;
- 4. the L-shape crossing a given probe are pairwise disjoint.

We will construct two sequences of A_1, A_2, A_3, \ldots and B_1, B_2, B_3, \ldots of configurations s.t.:

1. $\forall k \in \mathbb{N}$ in any proper coloring of the L-curves in A_k , the L-curves seen inside the probes use at least k different colors.





(a) Example of configuration where we have two probes (b) Counterexample of violating the definitions 3 and in a [0,1] box with four L-curves.

4.

Figure 11.4: Example and counterexamples of the definition.

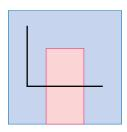


Figure 11.5: Start of the induction with one probe and one L-curve.

2. $\forall k \in \mathbb{N}$ in any proper coloring of the L-curves in B_k there exist a probe of B_k which is crossed by L-curves of at least k different colors.

By induction for k = 1 it is straightforward, see Fig. 11.5. Now we show two parts.

- 1. From B_k to $A_k + 1$. See Fig. 11.6.
 - (a) Insert one new L-shape inside every probe of B_k and
 - (b) replace each probe by 2 new probes.
- 2. From B_k and A_{k+1} to B_{k+1} . See Fig. 11.7.
 - (a) Insert a small copy of A_{k+1} near the top of every probe of B_k and
 - (b) extend the probes of these small copies all the way down to obtain probes of B_{k+1} .

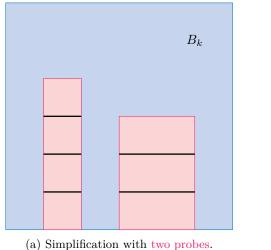
Now we may ask ourselves if this prove can be extended to some other type of intersection graphs. Well indeed it can be done. Note that *arc-connected* set means that all pairs from the set can be connected via an arc

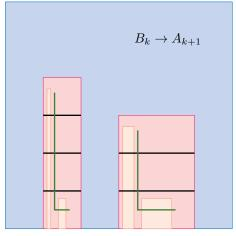
Fact. For any compact arc-connected set $X \subseteq \mathbb{R}^2$ other then an axis parallel rectangle there is a triangle-free graph G_k , $\chi(G_k) \geq k$, which is the intersection graph of horizontally and vertically scaled copies of X.

Definition 38. A graph G is d-degenerate if every non-empty subgraph of G contains a vertex of degree at most d.

Observation. G is d-degenerate then $\chi(G) \leq d+1$.

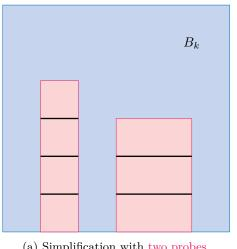
Proof. This observation can be seen by induction. Lets take u which has $\deg(u) \leq d$ now take G-u which is also d-degenerate and therefore by induction hypothesis colorable by d+1 colors. Lets take such coloring and now give u a possible color. Because it only has d neighbors we will have at least 1 possibility.

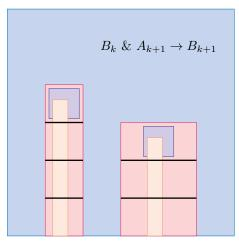




(b) Two new L-curves and four new probes.

Figure 11.6: Conversion from B_k to A_{k+1} .





- (a) Simplification with two probes.
- (b) Copies of A_{k+1} and prolonged probes.


Figure 11.7: Conversion from A_{k+1} and B_k to B_{k+1} .

11.3 Axis-parallel rectangles intersection graphs

Theorem 73 (Asblund, Grunbaum). If G is an intersection graph of axis parallel rectangles in the plane then $\chi(G) \leq O(\omega^2(G)).$

Proof. Suppose we have G = (V, E) as above: each vertex $u \in V$ is represented by a rectangle R_u . Let $E = E_1 \dot{\cup} E_2$ as follows

- 1. $\{u,v\} \in E_1$ if a vertex of R_u is inside R_v or vice versa (Fig. 11.8a)
- 2. $E_2 = E \setminus E_1$ if it is cross-like (Fig. 11.8b).



- (a) One vertex is inside the other rectangle.
- (b) Cross-like intersection.

Figure 11.8: Two possibilities.

Lets denote $G_1 = (V, E_1)$, $G_2 = (V, E_2)$ and $k = \omega(G)$. We will show $\chi(G_1) = O(k)$ and $\chi(G_2) = O(k)$.

- For G_1 we claim that $|E_1| \le 4k \cdot |V|$ (and any subgraph of G_1 induced by $W \subseteq V$ has at most $4k \cdot |W|$ edges). This is because each vertex of a rectangle is inside at most k-1 other rectangles, due to the maximal clique. So this means one for each vertex of a rectangle is in total 4(k-1). Now we direct an edge uv if vertex of R_u is inside R_v . Thus the outdegree of any vertex is $\le 4(k-1)$ so $|E_1| \le 4(k-1) \cdot |V|$. Hence G_1 (and any of its induced subgraphs) has average degree $\frac{2|E_1|}{|V|} = 8(k-1)$. So the min degree is $\le 8(k-1)$ therefore it is 8(k-1)-degenerate and hence $\chi(G_1) \le 8(k-1) + 1$.
- For G_2 we claim that $\chi(G_2) = \omega(G_2) = O(k)$ because G_2 is a comparability graph (for example sort the boxes from tallest to shortest).
- For G we have $\chi(G) \leq \chi(G_1) \cdot \chi(G_2) = O(k^2)$. For this lets have $E_1 \dot{\cup} E_2$ and see Fig. 11.9. That is we have coloring $1, 2, \ldots, p$ colors for E_1 and $1, 2, \ldots, q$ colors for E_2 and we create a coloring by tuples (x, y) where $x \in [p]$ and $y \in [q]$.

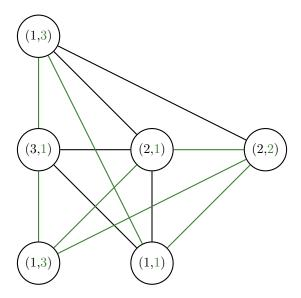


Figure 11.9: Disjoint union of edges for coloring.

11.4 1-String with big girth

Now we will continue further and see that L-graphs \subseteq (proper, i.e. not overlapping segments) SEG \subseteq 1-String \subseteq String. For this we need to see the definitions first.

Definition 39. $G \in 1$ -String if G has a String representation in which every two strings intersect at most once.

Definition 40. The **girth** of a graph G is the length of the shortest cycle in G, if G has no cycle then girth is $+\infty$. We will denote girth of G as $\gamma(G)$.

With the newly established terminology we have previously shown that L-graphs of girth ≥ 4 have unbounded χ , but what about girth ≥ 5 (or $6, \ldots$). Also we will give a remark which is that for arbitrary large girth and chromatic number can be created. This can be shown by probabilistic techniques.

Theorem 74 (Kostochka & Nešetřil). Let G be a 1-String graph, then

```
\begin{array}{lll} if \ \gamma(G) \geq 5 & \Rightarrow & \chi(G) \leq 6 & (degeneracy \leq 5), \\ if \ \gamma(G) \geq 6 & \Rightarrow & \chi(G) \leq 4 & (degeneracy \leq 3), \\ if \ \gamma(G) \geq 8 & \Rightarrow & \chi(G) \leq 3 & (degeneracy \leq 2). \end{array}
```

Proof. Let G = (V, E) be a connected 1-String graph, with a given 1-String representation. n = |V|, m = |E|. We will show the minimal degree of this graph where the degeneracy will follow, since its subgraphs can only have larger girth. Let $H = (V_H, E_H)$ be a plane graph whose drawing is obtained by placing a vertex on every crossing of strings of G, pieces of string between adjacent crossings are the edges of H. Recall Euler's formula $v - e + f = 2 \ge 0$.

$$v = |V_H| = \frac{1}{2} \sum_{v \in V} \deg(v) = m$$

$$e = |E_H| = \sum_{w \in V} (\deg(w) - 1) = \left(\sum_{w \in V} \deg(w)\right) - n = 2m - n$$

$$f = \# \text{ of faces of } H$$

Observation. If H has a face bounded by a cycle of length l, then G has a closed walk of length l in which each edge appears at most once. Hence $\gamma(G) \leq l$.

And consequently every face of H is incident to at least $\gamma(G)$ edges of H. Hence $f \cdot \gamma(G) \leq 2e$.

$$f \le \frac{2e}{\gamma(G)} = \frac{4m - 2n}{\gamma(G)}$$

So we can use the following computation.

$$0 < v-e+f \leq m-2m+n+\frac{4m-2n}{\gamma(G)} = n\left(1-\frac{2}{\gamma(G)}\right)-m\left(1-\frac{4}{\gamma(G)}\right)$$

This enforces the following.

$$m\left(1 - \frac{4}{\gamma(G)}\right) < n\left(1 - \frac{2}{\gamma(G)}\right)$$

Thus the min. degree \leq average degree which is

$$= \frac{2m}{n} \le \frac{2\left(1 - \frac{2}{\gamma(G)}\right)}{\left(1 - \frac{4}{\gamma(G)}\right)} = \frac{2(\gamma(G) - 2)}{\gamma(G) - 4}$$

Lastly we compute the exact values. If $\gamma(G) \geq 5$ then min degree < 6 so ≤ 5 hence $\chi(G) \leq 6$. If $\gamma(G) \geq 6$ then min degree < 4 so ≤ 3 hence $\chi(G) \leq 4$. If $\gamma(G) \geq 8$ then min degree < 3 so ≤ 2 hence $\chi(G) \leq 3$.

Now we will further generalize to String graphs, which will use completely new topic which is called Game of robber and cops. Note that there exists more versions of this game.

11.5 Game of robber and cops

We have a given graph G. Then 1 robber (\bigcirc) and c cops (\square). This game is for 2 players. Both players take turns. First one plays with cops and the second with robber.

Rules.

Start of the game: First player places cops on vertices of graph G. Then second player places the robber on some vertex.

Single turn: First player can with each cop either move to adjacent vertex or stay in the same one. Then the robber can move to adjacent or stay in the same vertex.

Goal: If both cop and robber end up in the same vertex cops have won. Alternatively robber wants to stay as long as possible.

Example. We have an easy example of the given graph and robber and cops. See Fig. 11.10

Definition 41. The cop-number cn(G) := smallest number of cops for which the cops have a winning strategy on G. And for class C of graphs we define $cn(C) := sup\{cn(G), G \in C, G \text{ connected}\}$.

Example (Cycles). For cycles C_n with $n \ge 4$ we can easily see that cn(G) = 2 because we may put two cops in one vertex and then enclose the circle by two pats. Alternatively one is not enough since the robber may only wait and if cop is in the neighboring vertex the robber moves away.

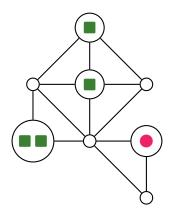


Figure 11.10: Example for cops and robber game.

Example (Int). In Int which is class of interval graphs we may find out that cn(Int) = 1. Firstly we sort the intervals by its left endpoints, then place cop in the leftmost interval. The strategy is either catch a robber or move right to the next interval. If robber could move away the robber must stay way apart to the right or left. But note that if he would be in the left we didn't follow our strategy.

Alternatively we can say the Int has a clique-path decomposition and in each step we are either in the same clique so we can catch the robber or we may move to the next clique.

Proposition 75. Let G be a graph with $\gamma(G) \geq 5$. If every vertex of G has degree $\geq d$, then $\operatorname{cn}(G) \geq d$.

Proof. If v is the robbers current vertex and v_1, v_2, \ldots, v_k are the neighbours of v, then each cop can be in the closed neighbourhood of at most one of v_1, v_2, \ldots, v_k . If k > # of cops, robber may move to a "safe" neighbour v_i if needed.

Consequence. If \mathcal{C} is a class of graphs closed under induced subgraphs with $\mathsf{cn}(\mathcal{C}) = c < +\infty$, then every graph $G \in \mathcal{C}$ of girth ≥ 5 is c-degenrate and hence $\chi(G) \leq c + 1$.

Theorem 76 (Das and Gahlawat, 2022). $cn(String) \leq 13$.

We won't show this theorem. Also the lower bound is known to be 3. And String graphs of girth ≥ 5 have $\chi \leq 14$ which follows from the theorem and proposition 75.

Theorem 77. $cn(Outer\ planar) \in \{3,4\}.$

Proof of the lower bound. We may construct a so called " 3×5 grid" see Fig. 11.11 for the graph itself and a representation. Then if 2 cops are adjacent to the robber then there is always one vertex for "lazy strategy" robber.

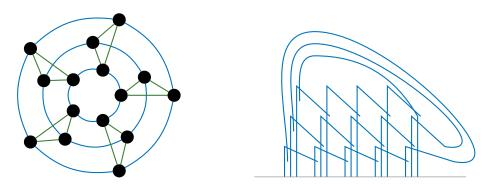


Figure 11.11: Graph on the left and on the right its representation.

Theorem 78. cn(Planar) = 3.

Proof. For the lower bound we can use the proposition 75 and draw a planar graph which has girth $\gamma = 5$, one such graph is a dodecahedron, see Fig. 11.12.

Now for the upper bound we will show a strategy for 3 cops on connected planar graph G. Firstly one lemma.

51

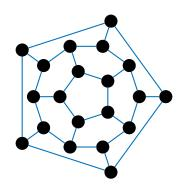


Figure 11.12: Dodecahedron as a planar graph.

Lemma 8 (cop guards path P). Let G be a graph, let P be a shortest path from x to y in G, $x, y \in V(G)$. Then 1 cop after finitely many moves can take position on P and play a strategy that catches the robber if the robber takes any vertex of P.

Proof. For simplicity denote d(u, v) as the distance from $u \to v$, c for cop and r for robber. Strategy: If there is a vertex $w \in P$ s.t. d(w, c) > d(w, r) on cops turn, then c moves towards w, otherwise c stays in place.

If there is such w, then for $w' \in P$ on the other side of c than w, we have d(r, w') > d(w', c). Eventually, the game reaches a situation, where after every cop move $\forall w \in P : d(c, w) \leq d(r, w)$.

The overview of the whole strategy is to constrain the robber by two paths and use the third cop to shrinken the graph even more. We will restrict the robber to smaller and smaller subgraphs $G = G_1 \supseteq G_2 \supseteq G_3 \supseteq \cdots \supseteq \emptyset$ s.t. for G_i :

- I) There are two paths P, Q each guarded by 1 cop, G_i is the connected component of $G \setminus (P \cup Q)$ containing the robber. P, Q share the same endpoints x_i, y_i and P is the shortest $x_i \to y_i$ path in $G_i \cup P \cup Q$ and Q is the shortest $x_i \to y_i$ path in $G_i \cup Q$. Where $G_i \cup P \cup Q$ is the same as $G_i \cup G[P] \cup G[Q]$.
- II) There is a vertex x s.t. G_i is a component of G-x containing the robber, x is occupied by a cop.

Now for the strategy itself. Cops will take any vertex x and robber takes any vertex $y \neq x$, let G_2 be the component of G - x containing y, therefore we get type II. Now consider subcases of the starting type.

Type II: consider few subcases.

- x has only one neighbour z in G_i , so put a cop there, and let G_{i+1} be the component of $G_i z$ containing the robber. Therefore we obtain again type II.
- x has more neighbours, choose $z \neq y$ neighbour of x_i in G_i , P := shortest xz-path in G_i . Guard P with a cop and let G_{i+1} be the component of $G_i \setminus P$, so we obtain type I.

Type I: again some subcases.

- If G_i is adjacent to one vertex of $P \cup Q$ then we have type II. So see above case.
- Otherwise there is a path R from x to y in $P \cup Q \cup G_i$, containing a vertex from G_i . Let R be shortest such path, put cop to guard it. Afterwards either P or Q is no longer needed to constraint the robber so we will have free cop and smaller graph. This can be seen by dividing the face G_i by the path R, after the cops guard all three paths then the orbber is left out in one face which is constrained by R and one of P or Q. Also we won't need to guard whole R and the second path, since the face may be way smaller, only the common endpoints.

Chapter 12

PQ trees

Notation. A set $\{1, \ldots, n\}$ will be denoted as [n]. Then **permutation** of [n] is a sequence $\pi = \pi_1, \pi_2, \ldots, \pi_n$ in which each $i \in [n]$ appears exactly once. **Interval** in a permutation π of [n] is a set $S = \{\pi_i, \pi_{i+1}, \ldots, \pi_j\}$ for some $1 \leq i \leq j \leq n$. **Cyclic shift** of $\pi_1, \pi_2, \ldots, \pi_n$ is a permutation of the form $\pi_i, \pi_{i+1}, \ldots, \pi_n, \pi_1, \pi_2, \ldots, \pi_{n-1}$ for some $i \in [n]$. Lastly **cyclic interval** of π is interval in a cyclic shift of π .

Example. Lets see an example for a permutation $\pi = 31524$ of [5]. Then $\{1,2,5\}$ is an interval and $\{2,3,5\}$ is **not** an interval. Furthermore its cyclic shift can be 52431. Where one cyclic interval of the original permutation can be $\{2,3,4\}$.

Now we will introduce two problems.

Problem 1. Consecutivity

Input: $n \in \mathbb{N}$, sets $S_1, S_2, \ldots, S_k \subseteq [n]$.

Question: is there a permutation π of [n] in which S_1, S_2, \ldots, S_k are all intervals?

Problem 2. Cyclic consecutivity

Input: $n \in \mathbb{N}$, sets $S_1, S_2, \ldots, S_k \subseteq [n]$.

Question: is there a permutation π of [n] in which S_1, S_2, \ldots, S_k are all cyclic intervals?

Lemma 9. Consecutivity can be reduced to cyclic consecutivity.

Proof. We are given $n \in \mathbb{N}$, and sets $S_1, S_2, \ldots, S_k \subseteq [n]$. Now see the following: $\exists \pi$ of [n] in which S_1, \ldots, S_k are intervals $\iff \exists \pi^+$ of [n+1] in which S_1, \ldots, S_k are cyclic intervals. For one way see that if we have π which has intervals S_1, \ldots, S_k and create $(\pi, n+1) = \pi^+$ permutation which has cyclic intervals. For the other way lets have π^+ of [n+1] that has cyclic intervals in S_1, \ldots, S_k , choose the cyclic shift of π^+ with n+1 at the end. Then $\pi^+ = (\pi, n+1)$ where π will be the permutation of [n] containing S_1, \ldots, S_k intervals.

Cyclic permutation is determined by a permutation π and it is the set of all cyclic shifts of π . (Unformally we may draw a circle with the elements on the boundary and all cyclic permutations are when going clockwise around the circle.) We also denote $\mathsf{Cyc}_n(S_1,\ldots,S_k)$ as the set of cyclic permutations of [n] in which all the sets S_1,\ldots,S_k are cyclic intervals.

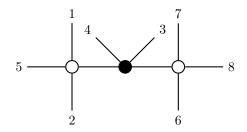
Definition 42. A PQ-tree of order n is an (unrooted, undirected) tree with n leaves labeled $1, 2, \ldots, n$ and two types of interval nodes: P-nodes \bigcirc , Q-nodes \bigcirc , every internal node has a prescribed cyclic permutation of its neighbours.

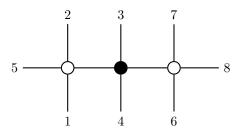
Definition 43. π_T for PQ-tree T is the cyclic permutation of [n] induced by the clockwise order of the leaves of T.

Definition 44. Two PQ-trees T, T' are equivalent if T' can be obtained from T by a sequence of the following operations:

- 1. change the cyclic order of neighbours of P-node arbitrarily, and
- 2. reverse the order of neighbours of Q-node.

Definition 45. The set of cyclic permutations represented by T, denoted by R_T is $\{\pi_{T'}|T' \text{ equivalent to } T\}$.





- (a) PQ-tree T with permutation $\pi_T = 14378625$.
- (b) Equivalent PQ-tree T' with $\pi_{T'} = 15237864$.

Figure 12.1: Example of PQ-tree, its permutation and equivalent tree.

Theorem 79. For any $n \in \mathbb{N}$, sets $S_1, \ldots, S_k \subseteq [n]$, we can, in time $O(n + \sum_{i=1}^k |S_i|)$ determine whether $Cyc_n(S_1, \ldots, S_k)$ is non-empty, and if it is, construct a PQ-tree T such that $R_T = Cyc_n(S_1, \ldots, S_k)$.

Construction of the PQ-tree. We won't show the whole proof, but only the construction of T which will be shown by an induction on k. For k=0 we create one internal P-node which has all [n] leaves ordered as $1,2,\ldots,n$ clockwise. Suppose for k>0 we have constructed PQ-tree T_{k-1} with $R_{T_{k-1}}=\operatorname{Cyc}_n(S_1,\ldots,S_{k-1})$. The goal is to find T with $R_T=\operatorname{Cyc}_n(S_1,\ldots,S_k)$.

Let e be an edge in T_{k-1} , then $T_{k-1} - e$ has two components "substrees determined by e". Then subtrees is **full** if each of its leaves is in S_k , **empty** if none of its leaves are from S_k and **mixed** otherwise. Then an edge e of T_{k-1} is **mixed** if both subtrees of $T_{k-1} - e$ are mixed.

Observation. Mixed edges form a connected subgraph of T_{k-1} .

Proof. If it is not true then there is a path connecting two mixed edges, but the edges on the path has to be also mixed. \Box

Observation. If there is a vertex of T_{k-1} incident to three or more mixed edges, then $\mathsf{Cyc}_n(S_1,\ldots,S_k)=\emptyset$.

Suppose mixed edges form a path P. Now we will show steps to create new PQ-tree.

- 1. Replace T_{k-1} by an equivalent tree in which around every vertex of P the edges towards full subtrees are above P, the edges towards empty subtrees are below. If this is not possible, then $\mathsf{Cyc}_n(S_1,\ldots,S_k)=\emptyset$.
- 2. Replace every node v_i of P by two nodes v_i^+ connected to the full subtrees only and v_i^- connected to the empty subtrees only.
- 3. Insert a new Q-node adjacent to $v_1^+, v_2^+, \ldots, v_m^+, v_m^-, v_{m-1}^-, \ldots, v_1^-$ in this order (m is for the number of nodes of P), call the new node w.
- 4. If v_i^+ or v_i^- is a Q-node, then contract the edge wv_i^+ (or wv_i^-). But keep the order.
- 5. If there is a node of degree 2, suppress it, if v_i^+ or v_i^- has degree 1, delete it. (Where suppressing is swapping the 2-edge path by a single edge.)

The correctness of this process involves more checking if all representations are still preserved and that all present in the new one was already there.

For time complexity one must use clever data structure and use amortization arguments to obtain such result. \Box

12.1 Applications

12.1.1 Recognition of INT in linear time

Recall that we have already shown that INT = Chordal \cap co-Co and also $G \in \text{INT} \iff$ the maximal cliques of G can be arranged into a sequence Q_1, Q_2, \ldots, Q_l so that for every vertex v, the cliques containing v form an interval (in the permutation of maximal cliques).

Note that from PQ-trees this can be solved in linear time $O(|V| + \sum_{v \in V} |S_v|)$. Now we will dig deeper into the details of each step.

Algorithm 9 Idea of the algorithm for recognizing INT.

Require: Graph G = (V, E).

Ensure: Is $G \in INT$?

- 1: Create a set $\{Q_i; i \text{ is maximal clique of } G\} = \{Q_1, Q_2, \dots, Q_l\}.$
- 2: $\forall v \in V(G)$: create a set $S_v = \{i; v \in Q_i\}$.
- 3: Solve consecutivity for $\{S_v; v \in V\}$ in [l].
 - 1. We know that G is chordal \iff G has PES \P . Also we have shown how to compute PES in linear time. Therefore create PES v_1, \ldots, v_n . If it does not exists, return that G is not INT. From now on assume it exists. Create $\forall i=1,\ldots,n$ cliques $Q_i:=\{v_i\}\cup\{\text{left neighbours of }v_i\}$. Firstly observe that all maximal cliques are among these cliques (simply because all cliques have their rightmost vertex in PES, therefore its Q_i since it is maximal). Next we will discard Q_i if $\exists j:Q_i\subsetneq Q_j$. Note that this happens if j>i and $v_iv_j\in E$ and any more to the left neighbour of v_j is also a neighbour of v_i so we only need to compute sizes $|Q_i|=S_i$ and denote k as the number of left neighbours starting by v_i .
 - If $k = S_i$ then $Q_i \subseteq Q_j$.
 - If $k < S_i$ then $Q_i \not\subseteq Q_i$.
 - Also $k > S_i$ cannot happen.
 - 2. We will also use PES.

```
S_v = (\{i\} \cup \{j | v_j \text{ is a right neighbour of } v_i\}) \cap \{k; Q_k \text{ is maximal}\}
```

Which also implies that $|S_v| \le \text{right degree of } v+1$. Therefore $\sum_{v \in V} |S_v| \le |E| + |V|$. So all together it is O(|E| + |V|).

12.1.2 Planarity testing with PQ trees

Problem 3. Planarity testing

Input: Graph G = (V, E).

Output: Planar embedding of G or a K_5 or $K_{3,3}$ minor of G.

For our usecase we will denote "planar embedding" as the rotation scheme, which is for any $v \in V$, cyclic order of edges incident to v in a planar drawing.

Definition 46. Fragment of a graph G = (V, E) induced by a set $X \subseteq V$ contains

- 1. The subgraph of G induced by X.
- 2. For any edge $e = \{u, v\} \in E$ s.t. $u \in X$ and $v \notin X$ create new vertex s_e ("stump of e") and an edge $\{u, s_e\}$.

We say that fragment induced by X in G is **good** if both X and $V \setminus X$ induces a connected subgraph of G. Also a planar embedding of a fragment is **good** if all the stumps are embedded on the boundary of a single face ("outer face").

Observation. If G is planar, then also any good fragment has a good embedding.

From now on assume that G is 2-connected.

Fact. Any good embedding of a good fragment induces a cyclic order of the stumps. Moreover for any good fragment with at least one good embedding, there is a PQ-tree whose leaves correspond to the stumps and which represents precisely the cyclic orders of stupms in the good embeddings of the fragments.

Sketch of proof. Firstly generally for a graph $H = (V_H, E_H)$ equivalence on E_H $e, f \in E_h$: $e \sim f$ if either e = f or e, f belongs to common cycle. Then classes of \sim are 1. bridges and 2. biconnected components.

Now the constructions is roughly that we will replace all biconected components by Q nodes. Then cutvertices to P nodes, stumps to leaves, bridge to edge and incidence between cutvertex and biconnected component will also form an edge.

Every single operation with PQ-trees can be also done to change the embedding of the graph. It is also good to show the other way and that if PQ-tree wouldn't be able to keep pace with the embedding then there is a K_5 or $K_{3,3}$ minor.

Algorithm 10 Planarity testing.

Require: Graph G = (V, E).

Ensure: Planar embedding of G or a K_5 or $K_{3,3}$ minor of G.

- 1: Create T as a DFS tree of G.
- 2: Number its vertices in postorder (in order left-right-root).
- 3: $T_i := \text{subtree rooted in vertex numbered } i \text{ and } F_i := \text{good fragment induced by vertices of } T_i$.
- 4: Proceed bottom to top and construct PQ-trees for F_1, F_2, \dots, F_n .

The exact procedure of building fragments is that in the leaf we just create a single P node and all its stumps. Then by induction let all children have their PQ-trees. Lets take one of these PQ-trees and it has stumps which has to be connected to the current vertex and other vertices. The former vertices has to be arranged consecutive, if it is not possible then end. That is similar to the PQ-trees where we tried to put all free subtrees to the above part and others to the below, now it is pretty much the same. Also in this step we remember the orientation of the stumps that will be connected to the root. This will merge to one big Q node and connect to the root which will be new P node. Also we will create such Q nodes for all children of the current root.

Chapter 13

SPQR trees

Before we show another interesting structure called SPQR-trees note that they are not related to the previously mentioned PQ-trees. Also in this section we will be considering multigraphs without loops, i.e. graphs can have parallel edges.

Definition 47. Let $G = (V_G, E_G)$ be a biconnected multigraph, a **skeleton** of G is multigraph $H = (V_H, E_H)$ with these properties:

- 1. $V_H \subseteq V_G$;
- 2. every edge $e = \{u, v\} \in E_H$ represents a connected subgraph G_e of G ("pertinent graph of e") which contains the vertices u, v;
- 3. every edge of G belongs to exactly one pertinent graph;
- 4. for $e, f \in E_H, e \neq f$, then $V(G_e) \cap V(G_f) = e \cap f$.

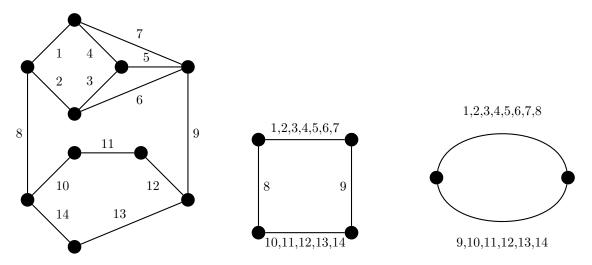


Figure 13.1: Example of graph G and some of its skeletons.

Definition 48. Separation tree T of a biconnected $G = (V_G, E_G)$ is a tree whose leaves correspond bijectively to edges of G, every internal node α has degree ≥ 3 and has an associated skeleton S_{α} of G with $\deg(\alpha)$ edges, such that the edge sets of the pertinent graphs of S_{α} correspond to the sets of leaves in the components of $T - \alpha$.

Definition 49 (SPQR-tree). An SPQR-tree of a biconnected multigraph is a separation tree T whose internal nodes are of three types:

- 1. S-nodes (series): nodes whose skeleton is a cycle of length ≥ 3 .
- 2. P-nodes (parallel): nodes whose skeleton is a graph with 2 vertices and ≥ 3 parallel edges.
- 3. R-nodes (ridged): nodes whose skeleton is a simple 3-connected graph.

Moreover, no two S-nodes are adjacent and also no two P-nodes are adjacent. Sometimes Q-node is referred as leaf.

Fact. Every biconnected multigraph has unique SPQR-tree which can be computed in linear time.

Theorem 80. Let G be a biconnected multigraph with m edges, $m \ge 3$, let T be a separation tree of G. Then all the skeletons in T have together at most 3m - 6 edges.

Proof. By induction on m. For m=3 we have only one type of SPQR tree which is a tree with one internal node and three nodes. In the internal node there can either be a triangle or three-parallel edges graph. But in both case we have that 3m-6=9-6=3 which is true.

Let m > 3 and consider case 1: T has a single internal node, then it is also fine. Case 2 consider that T has 2 adjacent internal nodes α, β and $|E_{\alpha}| \ge 2$, $|E_{\beta}| \ge 2$. Split G into: G_{α} which is formed by E_{α} plus new edge uv, similarly G_{β} which is formed by E_{β} plus new edge uv. Where u and v are the split vertices between v and v. From these we create their separation trees, which will be made by "replacing" the second vertex by a leaf representing edge uv.

By "disconnecting" edge $\alpha\beta$ in T we obtain separation trees T_{α}, T_{β} for G_{α}, G_{β} respectively. Let $k := |E_{\alpha}|, m-k := |E_{\beta}|$ and G_{α} has k+1 edges and G_{β} has m-k+1 edges.

Finally use induction. Skeletons in T_{α} have at most 3(k+1)-6 edges and skeletons in T_{β} have at most 3(m-k+1)-6 edges. Therefore skeletons in T have at most 3k+3-6+3m-3k+3-6=3m-6 edges. \square

13.1 Create SPQR tree

In this section we will show some techniques how an SPQR tree can be constructed.

Definition 50. Suppose $G = (V_G, E_G)$ is a biconnected multigraph, $uv \in V_G, u \neq v$, edges $e, f \in E_G$ are in the same separation class w.r.t. uv (that is $e \sim_{uv} f$) if

- 1. e = f;
- 2. there is a path containing e and f whose internal vertices are different from u, v;
- 3. there is a cycle containing e and f and containing at most one of u, v.

Fact. \sim_{uv} is an equivalence on E_G .

Definition 51. u, v are separation pair if \sim_{uv} has more than one classes.

We may see that cuts are separation pairs, but in fact not the only. For example K_4 .

Definition 52. A separation pair is **trivial** if

- 1. \sim_{uv} has two classes, one of them contains just an edge
- 2. \sim_{uv} has 3 classes, all of them contains just one edge.

Observation. If G has non-trivial separation pair, then G is one of the following graphs: two vertices with two parallel edges, two vertices with three parallel edges, triangle, any simple 3-connected graph.

Now we will show how to find an SPQR tree:

- 1. Start with one internal node having entire G in it and $|E_G|$ leaf nodes.
- 2. As long as any skeleton has non-trivial separation pair uv then split skeleton along uv.
 - Splitting skeleton $S = (V_S, E_S)$ along a non-trivial separation uv. Firstly partition E_S into two parts E_I, E_{II} s.t. each part has at least two edges and each part is a union of \sim_{uv} -classes.
- 3. Merge adjacent P-nodes and S-nodes.
 - When we have two S-nodes then we have two circles where one edge is representing the other graph of the second node. So together they form one circle. For P-nodes we have some parallel edges in between two vertices, where one is for the other part of the graph. Thus all together it is all of their parallel edges together.

This procedure will lead to SPQR tree.

13.2 SPQR-trees and planarity

We remind ourselves what a planar embedding of a connected graph is: rotation scheme (which is the cyclic order of edges around vertex).

Theorem 81. A biconnected G is planar if and only if every skeleton in its SPQR-tree is planar \iff every R-skeleton is planar.

Proof. " \Rightarrow " K is a skeleton of $G \Rightarrow G$ has a subdivision of K as a subgraph. Thus K has to be planar.

Definition 53. G biconnected graph with SPQR-tree T, K skeleton of T, \mathcal{G} embedding of G, \mathcal{K} embedding of K, \mathcal{G} is **consistent** with \mathcal{K} if

- 1. For every edge $e = \{x, y\} \in E(K)$, the edge of G_e (pertitent graph of e) incident to x form a cyclic interval in the rotation scheme x in G, same for y.
- 2. For $e, f, g \in E(K)$ meeting in x, for $e' \in G_e$, $f' \in G_f$, $g' \in G_g$ meeting in x the order of e, f, g in K is the same as the order of e', f', g' in G.

Theorem 82. G, T as above, then

- 1. For every embedding \mathcal{G} of G each skeleton in T has unique embedding consistent with \mathcal{G} .
- 2. For any choice of an embedding of each skeleton of T, G has unique embedding consistent with all skeletons.

Proof. We will showcase both properties.

- 1. We have \mathcal{G} embedding of G and skeleton K.
 - (a) Firstly consider x is not an articulation, since G and K are biconnected thus they have to be paths to y. We have 4 paths from x to y either f_1, f_2 are in the same pertinent which is not possible since they would meet in vertex of K, or if they are different from P-skeleton, then it is R (ridgit) thus there would be the path. Which is a contradiction. Thus it is P-skeleton. Hence the first part of the definition is done.
 - (b) Due to the cyclic intervals for $e, f, g \in E(K)$ they form a cyclic intervals. To show that it forms an embedding choose a path representing in its edge in K and draw it.

2. Fix an embedding of every skeleton. There exist one embedding that was constructed like in the previous theorem and we have two embeddings of \mathcal{G} s.t. $\mathcal{G} \neq \mathcal{G}'$ so one cyclic order differs. We have to find node where e', f', g' are in different pertinent. We may find an internal node which separates e', f', g' so it suffices what we were looking for. So due 2. only one \mathcal{G} or \mathcal{G}' can be consistent.

Note. S-skeleton has exactly 1 embedding. R-skeleton has exactly 2 embeddings. P-skeletons with m edges has (m-1)! embeddings.

We can have more restrictions or we may count how many embeddings given graph has.

Problem 4. Partially Embedded Planarity (or PEP for short)

Input: graph $G = (V_G, E_G)$, subgraph $H = (V_H, E_H)$, embedding \mathcal{H} of H.

Output: Is there a way to extend \mathcal{H} into an embedding of G?

Remark. This is a special example of general cases such that partially representation is given and we have to construct the whole representation.

Note. Embedding of H is given by

- 1. rotation scheme
- 2. for every cycle C on the boundary of a face of \mathcal{H} on every vertex $x \notin C$, specify on which side of C x is drawn. "cyclic-vertex position"

- 1: Compute SPQR-tree of G. This can be uniquely computed in linear time.
- 2: **if** G is not planar **then**
- 3: return
- 4: end if
- 5: for all skeletons do
- 6: Determine whether it can be embedded in not obviously wrong way or have a counter example.
- 7: end for

Note that again it does not keep the information about the outer face.

Theorem 83. PEP can be solved in polynomial (in fact linear) time.

Proof. Assume G is biconnected. Then see this algorithm.

Definition 54. Let K be a skeleton of the SPQR tree of G, an embedding K of K is obviously wrong if

- 1. \mathcal{H} has three edges e, f, g meeting in a single vertex x, \mathcal{K} has three edges $\bar{e}, \bar{f}, \bar{g}$, each having one of e, f, g in its pertinent graph, the cyclic order of e, f, g in \mathcal{H} differs from the cyclic order if $\bar{e}, \bar{f}, \bar{g}$ in \mathcal{K} .
- 2. \mathcal{H} has facial cycle C and a vertex $x \notin V(C)$, the edges of C projects to more then one pertinent graph of K, hence the edges of K into which the edges of C projects form a cycle \bar{C} , and x is in the pertinent graph of an edge $\bar{E} \notin V(\bar{C})$, and in K the edge \bar{e} is on the wrong side of \bar{C} .

Observation. If a skeleton K is embedded in obviously wrong way, then the embedding \mathcal{G} of G induced by the skeletons does not extend \mathcal{H} .

Theorem 84. If every skeleton of the SPQR-tree of G is embedded in a way that is not obviously wrong, then the embedding G of G induced by these skeleton embeddings extends H.

Proof. For the two rules if they are satisfied then the extension is rather straightforward. That is if we have some cyclic order in \mathcal{H} we just insert new edges in between to the new cyclic order in \mathcal{G} . For the outer vertex x outside cycle C it is even easier.

But suppose that the first rule is not satisfied. Then in SPQR tree is unique node having three leaves in different part. This node and particularly its skeleton must have been obviously wrong.

Now if the second rule is note satisfied then take path from x towards \bar{C} . $y \in \bar{C}$ first met and $e, f \in \bar{C}$ having y as one vertex and $g \notin \bar{C}$ be the last edge of the path. Find separation node. Let $x \in \bar{e} \notin \bar{C}$ where \bar{e} is skeleton edge and \bar{C} cycle in the skeleton of C. Then this K is obviously wrong embedding.

Theorem 85. There is a polynomial algorithm which for a given \mathcal{H} and SPQR-tree skeleton K of G determines whether K has an embedding which is not obviously wrong.

Proof. I) If K is S-skeleton: it has 1 embedding, which is never obviously wrong.

- II) If K is R-skeleton: it has 2 embeddings, so we just check the properties for both possible embeddings.
- III) If K is P-skeleton with $d \geq 3$ edges: it has (d-1)! embeddings. Do the following. $E_{xy} :=$ edges of K which contains edge of H incident ot x and also edge of H incident ot y in their pertinent graph.
 - 1. Determine cyclic order of E_{xy} that is not obviously wrong.
 - 2. Insert into the cyclic order of E_{xy} edges having an edge of \mathcal{H} incident to x or y, in a way that is not obviously wrong.
 - 3. For edge if K that contains no edge of \mathcal{H} incident to x or y in its pertinent graph: insert it in a way that is not obviously wrong (if possible).

Note that if constraint related to cycle vertex position affects me, then it is because of a cycle \bar{C} in K where both edges of \bar{C} are in E_{xy} .

Chapter 14

Contact graphs of discs

Firstly we have to define what a contact graph of discs is. For $v \in V$ associate disc, if $\{xy\} \in E$ then discs touch in one point.

Observation. G has a contact disc representation \Rightarrow G is planar.

Theorem 86 (Koebe). G is planar \iff G has a contact disc representation.

In this section we will be proving this theorem. Note that from the first observation we have already proven " \Leftarrow " part.

Observation. It is enough to prove " \Rightarrow " when G is maximal planar, i.e. a triangulation.

Proof. Because every planar graph G is an *induced* subgraph of a triangulation G^+ . Note that subgraph is easy to see. And when speaking about induced graph we proceed similarly. That is introduce new edges to have triangulation and then introduce a vertex in the middle of every new edge. Lastly add other edges to obtain triangulation.

Proof of Koebe theorem 86. We will set $n := |V| \ge 4$, fix a plane drawing of G. We will also assume that $V = \{1, 2, ..., n\}$ and vertices on the outer face are 1, 2, 3. Goal is to have $(r_1, r_2, ..., r_n) \in \mathbb{R}^n, r_i > 0$ s.t. there exists disc representation of G where i is represented by a disc of radius r_i , the disc touching a disc representing i have the order given by the drawing of G.

Define

$$\mathcal{R} = \left\{ (r_1, r_2, \dots, r_n) \in \mathbb{R}^n; \underbrace{\forall i : r_i > 0}_{\text{interior}}; \underbrace{\sum_{i=0}^n r_i = 1}_{\text{hyperplane}} \right\}$$

which is an n-1 simplex. Suppose i, j, k forms a face of G, then: $\alpha_i(\overrightarrow{r}, f)$ for $f = \{i, j, k\}$ face, $\overrightarrow{r} \in \mathcal{R}$ is the angle at i in the triangle i, j, k. Total angle at i:

$$t_i(\overrightarrow{r}) := \sum_{f \text{ face } \ni i} \alpha_i(\overrightarrow{r}, f).$$

Now we have to show two main steps which will lead to the full proof.

- I) Show that $\exists \overrightarrow{r^*} \in \mathcal{R} : (t_1(\overrightarrow{r^*}), t_2(\overrightarrow{r^*}), \dots, t_n(\overrightarrow{r^*})) = (\frac{2\pi}{3}, \frac{2\pi}{3}, \frac{2\pi}{3}, 2\pi, \dots, 2\pi).$
- II) Show that there is a contact disc representation t^* with radii $\overrightarrow{r^*}$.

Ad I: Firstly define $T: \mathcal{R} \to \mathbb{R}^n$, defined as $T(\overrightarrow{r}) = (t_1(\overrightarrow{r}), t_2(\overrightarrow{r}), \dots, t_n(\overrightarrow{r}))$. Now we have the following substeps.

- a) T is injective.
- b) There is a set $A \subseteq \mathbb{R}^n$ s.t. $Im(T) \subseteq A$.
- c) $t^* \in A$
- d) T is onto A, i.e. Im(T) = A.

Observation. $\alpha_i(\overrightarrow{r},\{i,j,k\})$ is decreasing in r_i , increasing in r_j, r_k .

Notation. For $I \subseteq V : F(I)$ is the set of faces of G incident to at least one vertex in I.

Lemma 10. T is injective.

Proof of lemma (also step a). Choose $\overrightarrow{r} \in \mathcal{R}, \overrightarrow{r'} \in \mathcal{R}, \overrightarrow{r'} \neq \overrightarrow{r'}, I = \{i \in V : r_i < r_i'\}$, where $I \neq \emptyset$ and also $I \neq V$. Also denote $T(\overrightarrow{r'}) =: (t_1, t_2, \dots, t_n), T(\overrightarrow{r'}) =: (t_1', t_2', \dots, t_n')$.

$$\sum_{i \in I} t_i - t_i' = \underbrace{\sum_{i \in I} \sum_{f \ni i}}_{\text{switch sums}} (\alpha_i(\overrightarrow{r}', f) - \alpha_i(\overrightarrow{r}', f)) = \underbrace{\sum_{f \in F(I)} \underbrace{\sum_{i \in f \cap I} (\alpha_i(\overrightarrow{r}', f) - \alpha_i(\overrightarrow{r}', f))}_{\text{denote it as } s(f)}$$

We have to show that the previous sum is positive. See these subcases:

- If $|f \cap I| = 3$, then s(f) = 0.
- If $|f \cap I| = 1$, then $s(f) = \alpha_i(\overrightarrow{r}, f) \alpha_i(\overrightarrow{r}', f) > 0$.
- If $|f \cap I| = 2$, then $\alpha_i(\overrightarrow{r}, f) \alpha_i(\overrightarrow{r}', f) + \alpha_j(\overrightarrow{r}', f) \alpha_j(\overrightarrow{r}', f) = (\pi \alpha_k(\overrightarrow{r}', f)) (\pi \alpha_k(\overrightarrow{r}', f)) = \alpha_k(\overrightarrow{r}', f) \alpha_k(\overrightarrow{r}', f) > 0$.

Where the inequalities hold from the observation of α function. Also note that one of the last two cases must occur, since $I \neq V$ nor $I \neq \emptyset$. Therefore the whole sum is > 0.

Definition 55. $A := \{(t_1, t_2, \dots, t_n) \in \mathbb{R}^n, \sum_{i=1}^n t_i = (2n-4)\pi, \forall I \subseteq V : 1 \leq |I| \leq n : \sum_{i \in I} t_i < \pi \cdot |F(I)| \}$ which is also an interior of n-1 dimensional polytope embedded in n dimensional space.

Lemma 11 (b). $\forall \overrightarrow{r} \in \mathcal{R} : T(\overrightarrow{r}) \in A$.

Proof. Fix $\overrightarrow{r} \in \mathcal{R}$ and denote $T(\overrightarrow{r}) =: (t_1, t_2, \dots, t_n)$.

$$\sum_{i=1}^{n} t_{i} = \sum_{i=1}^{n} \sum_{f \ni i} \alpha_{i}(\overrightarrow{r}, f) = \sum_{f \text{ face of } G} \underbrace{\sum_{i \in f} \alpha_{i}(\overrightarrow{r}, f)}_{\pi} = \underbrace{\underbrace{(2n-4)}_{\text{number of faces in triangulation}}}_{\pi}$$

$$\sum_{i \in I} t_i = \sum_{i \in I} \sum_{f \ni i} \alpha_i(\overrightarrow{r}, f) = \sum_{f \in F(I)} \sum_{i \in f \cap I} \alpha_i(\overrightarrow{r}, f)$$
 $\langle |F(I)| \cdot \pi$

 π if all vertices are in I otherwise less

Fact (Brower: Invariance of domain theorem). Let $M \subseteq \mathbb{R}^d$ be an open set, let $f: M \to \mathbb{R}^d$ be continuous and injective, then Im(f) is again open (and $f^{-1}: Im(f) \to M$ is continuous).

So Im(T) is open relatively to hyperplane " $\sum t_i = (2n-4)\pi$ ".

Lemma 12. Let $\overrightarrow{r}^{(1)}, \overrightarrow{r}^{(2)}, \ldots, \overrightarrow{r}^{(n)}$ be a sequence in $\mathcal R$ whose limit is a vector $\overrightarrow{r}^{(\infty)}$ on the boundary of $\mathcal R$, let $\overrightarrow{t}^{(\infty)}$ be any accumulation point of $T(\overrightarrow{r}^{(1)}), T(\overrightarrow{r}^{(2)}), \ldots$. Then $\overrightarrow{t}^{(\infty)}$ is on the boundary of A.

Proof. Choose $\overrightarrow{r}^{(1)} \in \mathcal{R}, \overrightarrow{r}^{(2)} \in \mathcal{R}, \dots \to \overrightarrow{r}^{(\infty)} \in \partial \mathcal{R} = \{(r_1, r_2, \dots, r_n) \in \mathbb{R}^n, \sum_{i=1}^n r_i = 1, \forall i : r_i \geq 0, \exists i : r_i = 0\}$. Also set $I := \{i \in V, r_i^\infty = 0\}, \overrightarrow{t}^\infty$ be accumulation point of $(T(\overrightarrow{r}^{(m)}))_{m=1}^\infty$. Goal is $\overrightarrow{t}^\infty \in \partial A = \{(t_1, t_2, \dots, t_n) \in \mathbb{R}^n, \sum_{i=1}^n t_i = (2n-4)\pi, \forall I \subseteq V : 1 \leq |I| \leq n : \sum_{i \in I} t_i \leq \pi \cdot |F(I)|, \exists I \subseteq V : \sum_{i \in I} t_i = \pi \cdot |F(I)| \}$. Then the claim is that $\sum_{i \in I} t_i^\infty = \pi |F(I)|$. Where one can see in all the subcases (1 in I, 2 in I and 3 in I) it always converges to π .

Lemma 13 (d). T maps \mathcal{R} onto A.

Proof. Suppose not. Pick $t_0 := A \setminus \operatorname{Im}(T)$, pick $t_1 \in \operatorname{Im}(T) \subseteq A$, consider the segment S from t_1 to t_0 . Certainly $S \subseteq A$ since A is convex. Fix a point $t_2 \in S$, s.t. t_2 is the closest point to t_1 not belonging to $\operatorname{Im}(T)$. Consider a sequence t_1', t_2', t_3', \ldots on $S \cap \operatorname{Im}(T)$ converging towards t_2 and let $r^{(i)} := T^{-1}(t_i')$ and let r^{∞} be an accumulation point of $r^{(1)}, r^{(2)}, \ldots$. Either $r^{\infty} \in \mathcal{R}$ or r^{∞} is on the boundary of \mathcal{R} . If the former is true then T is continuous on \mathcal{R} , $T(r^{\infty}) = t_2 \notin \operatorname{Im}(T)$, which is a contradiction. If the latter is true, then obtain a contradiction with the previous lemma: t_2 is an (unique) accumulation point of $T(r^{(1)}), \ldots$ but t_2 is not on the boundary of A.

Conclusion: $\exists \overrightarrow{r}^{(*)} \in \mathcal{R}$, s.t. $T(\overrightarrow{r}^{(*)}) = (\frac{2\pi}{3}, \frac{2\pi}{3}, \frac{2\pi}{3}, 2\pi, \dots, 2\pi)$.

Claim 87 (II). G has a disc contact representation where vertex i is represented by a disc of radius r_i^* .

Proof. Step 1: G can be drawn so taht every edge $\{i,j\} \in E(G)$ is represented by a segment of length $r_i^* + r_j^*$. Pick a drawing of G. Construct (reduced) dual graph (that is vertex only for inner faces) G^* . Choose T^* spanning tree of G^* . Represent each inner face by a triangle of correct edge lengths, for every edge e^* of T^* place the two triangles next to each other, so that they touch along the common edge.

 E^- : edges of G whose dual edges are not in T^* . Then $E^- := E^- \setminus \{1,2\}$ forms a spanning tree of G. Otherwise if there is a cycle then the dual tree does not connect the inner face of the cycle. And if it is disconnected then T^* of the dual has a cycle.

We need to show $\forall e \in E^{\sim}$ the two adjacent faces are aligned correctly. Otherwise $E^{\text{bad}} \subseteq E^{\sim}$ the set of bad aligned edges. If $E^{\text{bad}} \neq \emptyset$, there is a vertex x with degree 1 w.r.t. E^{bad} which is a contradiction with $t_x(\overrightarrow{r}^*) = 2\pi$ for $x \in V \setminus \{1, 2, 3\}$. So $E^{\text{bad}} = \emptyset$.

Step 2: Place disc of radius r_i^* centered in vertex i.

Observation. If $\{i, j\} \in E(G) \Rightarrow the \ disc \ around \ i \ and \ j \ touch.$

Lemma 14. If $\{i, j\} \notin E(G) \Rightarrow disc \ around \ i \ and \ j \ are \ disjoint.$

Proof. For any internal vertex i the disc around i is inside the faces incident to i. Also holds for j.

This proofs the claim.

This proofs the Koebe theorem.

Observation. Planar graphs are \subseteq 2-String graphs. (Every pair can intersect at most twice.)

Proof. Start by Koebe theorem and draw discs, then draw the outlines of the discs, which is enough for 2-String. Alternatively start by plane drawing and mark midpoints in the edges and again draw the outlines. \Box

Also we have some other results for planar graphs, mostly these will be only stated by us and proven.

Theorem 88 (ex-Conjecture – Scheinernann, 1984). $Planar \subseteq Seg.$

Theorem 89 (Chalopin, Gongalves, Ochem, 2009). $Planar \subseteq 1$ -String.

Theorem 90 (Chalopin, Gongalves, 2010). $Planar \subseteq Seg.$

Theorem 91 (Gongalves, Isenmann, Pennarun, 2018). $Planar \subseteq L$ -graphs.

Theorem 92. G is an outer planar graph if and only if G has a contact representation of L-shapes, where the corners of all the L-shapes touch the line "y = -x".

Proof. " \Leftarrow " We have the given representation. To obtain planar drawing we set the vertices to be the meeting points with the line y = -x. The edges will be drawn so that they will follow the L-shapes.

" \Rightarrow " WLOG G is maximal outer planar: \exists numbering of vertices s.t. 1, 2 is an edge on the outer face. $\forall i > 2$: is adjacent to exactly two vertices in $\{1, 2, \dots, i-1\}$, the two vertices form an edge on the outer face of the subgraph induced by $1, 2, \dots, i-1$. 1 will be the first, 2 the last L-shape which will touch. Every other vertex will be drawn in the middle of the two before them and draw the L-shape so they touch.

Chapter 15

Separators theorems

Definition 56. G = (V, E) graph, $\alpha \in (0, 1)$ an α -separator of G is a set $S \subseteq V$ s.t. every connected component of G - S has $size \leq \alpha \cdot |V|$.

Theorem 93. Planar graphs on n vertices have 2/3 separators of size $O(\sqrt{n})$.

Note that this is best possible, take $\sqrt{n} \times \sqrt{n}$ grid.

Proof only for 9/10-separator. Fix a contact disc representation for a graph G = (V, E), $V = \{1, 2, ..., n\}$, vertex i is represented by a disc of radius r_i centered in c_i . Fix a disc D of smallest possible radius containing at least 1/10n of the points $c_1, ..., c_n$. WLOG D has radius 1 and is centered in the origin (this is done by scaling and translating). For $x \in [1, 2], C_x :=$ circle of radius x centered in the origin, $S_x \subseteq V : S_x = \{i, \text{disc representing } i \text{ intersects } C_x =: P_i\}$.

Claim 94 (1). For any $x \in [1,2]$ S_x is a 9/10 separator of G.

Proof of claim 1. Let $V \setminus S_x = V_{\text{in}} \dot{\cup} V_{\text{out}}$ where $V_{\text{in}} = \{i, D_i \text{ is inside } C_x\}$ and $V_{\text{out}} = \{i, D_i \text{ is outside } C_x\}$. See that $|V_{\text{out}}| \leq 9/10n$, because there are $\geq 1/10n$ vertices $i \in V$ s.t. $c_i \in D$. Also $|V_{\text{in}}| \leq 9/10n$, because the interior of C_x can be covered by 9 discs of radius < 1, so at most 9/10n vertices have centers inside C_x .

Claim 95 (2). $\exists x \in [1,2] : |S_x| \leq O(\sqrt{n}).$

Proof of claim 2. Let $l := \frac{1}{\sqrt{n}}$, $V_{\text{big}} := \{i, r_i \ge l\}$ and $V_{\text{small}} := V \setminus V_{\text{big}}$. Also denote $A_x :=$ annulus of outer radius x + l, inner radius x - l. The area of $A_x = \pi(x + l)^2 - \pi(x - l)^2 = \pi((x + l)^2 - (x - l)^2) = \pi(4xl)$.

For $i \in S_x \cap V_{\text{big}}$: the set $A_x \cap D_i$ contains a disc of radius l/2, hence the area of $A_x \cap D_i \geq \pi(l/2)^2$. So $|S_x \cap V_{\text{big}}| \leq \frac{\pi 4xl}{\pi(l/2)^2} = O(1/l) = O(\sqrt{n})$.

Choose $x \in [1,2]$ uniformly randomly, for any $i \in V_{\text{small}} : \Pr[C_x \cap D_i \neq \emptyset] \leq 2l$. And also we have that $\mathsf{E}_{x \in [1,2]}[|S_x \cap V_{\text{small}}|] \leq 2l \cdot |V_{\text{small}}| \leq 2l n = O(\sqrt{n})$. So for some $x \in [1,2] : |S_x| \leq O(\sqrt{n})$.

By finishing this proof of claim we have also proven the theorem.

Theorem 96 (Lee, 2017). If G = (V, E) is a string graph, then G has a 2/3-separator of size $O(\sqrt{|E|})$.

Note that this is best we can have. Because also K_n is a string graph. We will be showing and proving something bit different though. Before we do so we will show us a simple application.

Lets not so formally define what in this chapter will drawing of G = (V, E) mean. We will have several rules.

- No 3 edges cross in a single point.
- Any 2 edges have only finitely many points of intersection, each such point is a crossing or common endpoint. Thus touching is not permitted.
- No edge passing through a vertex.

Definition 57. Crossing number of a drawing D is cr(D) := the number of crossings in <math>D. Pair-crossing number of a drawing D is pcr(D) := the number of pairs of edges that cross in <math>D.

Observation. $pcr(D) \leq cr(D)$.

For a graph G we will define $cr(G) := min\{cr(D)|D \text{ drawing of } G\}$ and $pcr(G) := min\{pcr(D)|D \text{ drawing of } G\}$.

Observation. $pcr(G) \leq cr(G)$.

Figure 15.2: TODO

Lemma 15. If D is a drawing of G minimizing cr(D) then any two edges of G cross at most once in D. So cr(D) = pcr(D).

Proof. We will show two examples and how they can be transformed.

So I have contradiction since we created drawing with less crossing.

But on the other hand it may happen that there exists D' of G s.t. pcr(D') < cr(G).

Conjecture 1. $\forall G : cr(G) = pcr(G)$.

Theorem 97. $pcr(G) \leq cr(G) \leq O(pcr(G)^2)$.

Proof. Fix a drawing D of G minimizing $\mathsf{pcr}(D)$. Let $E' \subseteq E$ be the set of edges that have at least one crossing in D. let $l := |E'|, k := \mathsf{pcr}(D) = \mathsf{pcr}(G)$. Clearly $l \le 2k, k \le \binom{l}{2}$. Apply transforms from Figures [TODO: FIGURES] until we reach a drawing D' in which any two edges cross at most once. Note that only edges in E' can have crossing in D. Also $\mathsf{pcr}(D') \ge \mathsf{pcr}(D)$. But no more than E' can cross.

$$\operatorname{cr}(G) \leq \operatorname{cr}(D') \leq \binom{l}{2} \leq \binom{2k}{k} = \binom{2\operatorname{pcr}(G)}{2}.$$

Theorem 98 (? – will not be shown). $cr(G) \leq O(pcr^{3/2}(G))$.

Theorem 99. $cr(G) \leq O(pcr^{3/2}(G) \cdot \log(pcr(G)))$.

Lemma 16 (Blue-red crossing lemma). Let G be a graph whose edges are colored blue and red, let D be a drawing of G. Then there is another drawing D' of G with these properties:

- 1. The vertices are drawn in the same way in D and D', the edges in D' are drawn in a small neighbourhood of the edges in D.
- 2. Any two edges in D' cross at most once.
- 3. The number of blue-blue crossings in $D' \leq$ the number of blue-blue crossing in D.

Idea of the proof. Perform "local" transforms so that the triple (#BB-crossings, #BR-crossings, #RR-crossings) decreases.

Tvrzení 17. Mějme nakreslení D grafu G, nechť k := pcr(D), l := počet hran, na nichž je aspoň jedno křížení <math>v D, potom existuje nakreslení D' grafu G, v němž každá hrana je nakreselnéá v malém okolí hrany D a $cr(D') \le A^{\sim}k^{3/2} \cdot \log(l)$, pro nějakou konstantu A^{\sim} .

Pro větu D je min pcr(D) takže k = pcr(G) a taky $l \le 2k$ a $k \le {l \choose 2}$.

Proof. G = (V, E), nakreslení D dle předpokladu, $E^+ \subseteq E$ je množina hran v D, které mají aspoň jedno křížení. To jest $|E^+| = l$. $H = (E^+, F)$, kde $\forall e, e' \in E^+ : \{e, e'\} \in F \iff e$ a e' se kříží v D. Pozorování: H je string graf a |F| = k.

Nyní použijme větu 96, která říká, že H má 2/3-separátor S velikosti $\leq C\sqrt{k}$ pro konstantu C. Nechť A,B jsou disjunktní podgrafy H-S mezi nimiž nevede hrana a $|A|\leq 2/3l, |B|\leq 2/3l$. Nechť k_A je počet dvojic hran, které se kříží v A, l_A je počet hran, které mají v A nějaké křížení. Podobně definujeme k_B a l_B . A $A \cup B$ budou modré hrany G, S pak budou červené hrany.

Nyní použijeme indukci. A a B lze překlesit tak, že modro-modrých křížení bude $\leq A^{\sim}k^{3/2}\log(l) - A^{\sim}k^{3/2}\log(3/2)$. Použijeme lemma 16: dá se překlesit tak, že počet modro-modrých křížení se nezvýší a každé dvě hrany se budou křížit nejvýš jedenkrát. Tedy počet křížení s červenými hranami bude $\leq |S| \cdot l \leq C\sqrt{k}l \leq 2Ck^{3/2} \leq A^{\sim}k^3/2\log(3/2)$ lze získat pro vhodné A^{\sim} .

Proof of 96 by Matoušek to get $O(\sqrt{|E|}\log(|V|))$. Budeme mít G=(V,E), n=|V|, m=|E|. Pro $\{u,v\}\in\binom{V}{2}:\mathcal{P}_{uv}$ jsou cesty z u do v v G. $\mathcal{P}:=\bigcup_{u,v}\mathcal{P}_{uv}$. Potom (multi-komodintí) tok v G je funkce $\varphi:\mathcal{P}\to [0,+\infty)$ t.ž. $\forall \{u,v\}\in\binom{V}{2}:\sum_{P\in\mathcal{P}_{uv}}\varphi(P)\geq 1$. Pro vrchol $x\in V$ a cestu $P\in\mathcal{P}$ definujeme

$$w(P,x) := \begin{cases} 0 & x \in P \\ 1/2 & x \text{ je koncový} \\ 1 & x \text{ je vnitřní} \end{cases}.$$

Zacpanost (congestion) vrcholu x v toku φ je $\mathsf{cong}(x,\varphi) := \sum_{P \in \mathcal{P}} \varphi(P) w(P,x)$. Zacpanost toku φ je $\mathsf{cong}(\varphi) = \max_{x \in V} \mathsf{cong}(x,\varphi)$. Zacpanost grafu G je $\mathsf{cong}(G) := \min_{\varphi} \mathsf{cong}(\varphi)$.

Řez v G je trojice (S,A,B), kde $V=S\dot{\cup}A\dot{\cup}B$, žádná hrana nevede mezi A a B. $A\neq\emptyset$ a $B\neq\emptyset$. ŘÍdkost (sparsity) řezu je $\mathsf{spars}(S,A,B):=\frac{|S|}{|S\cup A|\cdot|S\cup B|}$. Potom $\mathsf{spars}(G):=\min_{(S,A,B)}\mathsf{spars}(S,A,B)$.

Plán důkazu je následující:

- 1. $G \in \text{String} \Rightarrow \text{cong}(G) = \Omega(\frac{n^2}{\sqrt{m}})$.
- 2. $O(\operatorname{spars}(G)/\log n) \le 1/\operatorname{cong}(G) \le O(\operatorname{spars}(G))$.
- 3. Každý podgraf G velikosti $\geq 2/3n$ má spars $\leq \alpha(n) \Rightarrow G$ má 2/3 separátor velikost $\leq n^2\alpha(n)$.

Fact. $cr(K_n) = \Omega(n^4)$.

Mějme $G \in \text{String}$, tok φ , který minimalizuje $\operatorname{cong}(\varphi)$. Mějme stringovou reprezentaci G, vyrobíme nakreselní K_n takto: na každý "string" G umístíme 1 vrchol. Pro $\{u,v\} \in \binom{V}{2}$ volme cestu $P \in \mathcal{P}_{uv}$ s pravděpodobností danou rozdělením φ . Nakreslím hranu $u \to v$ "blízko" křivek reprezentujících. $\mathsf{E}\left[\mathsf{pcr}\right]$ tohoto nakreslení K_n je shora odhadnutelná pomocí $\operatorname{cong}(\varphi) = \operatorname{cong}(G)$. [NOTE: Tohle nebylo dodělané ani na přednášce.]